



Installation Guide For Style SKR8623SU







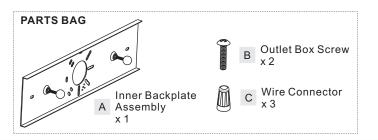
Turn off the electricity at the circuit breaker before installation. Consult a licensed electrician if in doubt about installation.

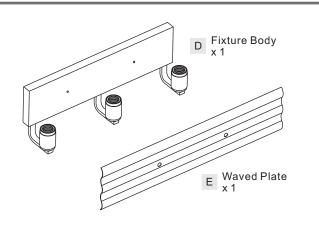
Turn off power to the fixture and allow the bulbs to cool before replacing.



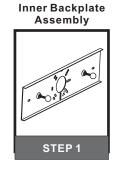
Preparation: Identify and inspect all parts before beginning the installation.


Missing or damaged parts? Contact your original place of purchase.

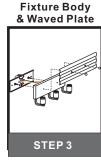






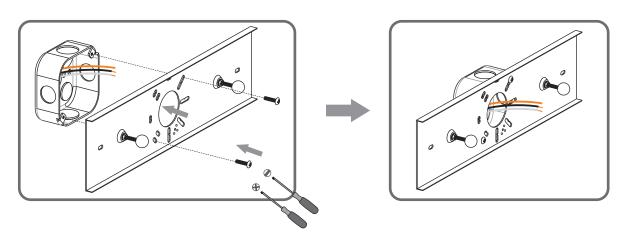








STEP 1



©2019 QuoizelInc.

visit us on-line at www.quoizel.com

Released Date: 2019-10-08

