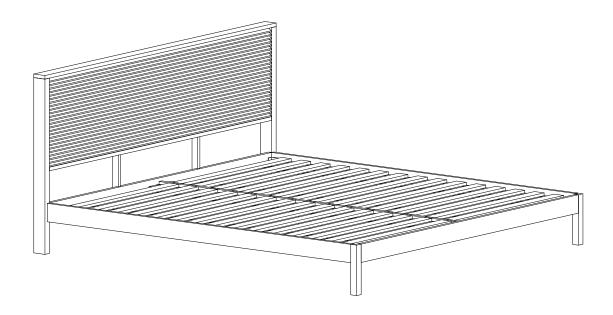


ASSEMBLY INSTRUCTIONS.

TEEDA KING BED NATURAL JD-1079-24-0



THANK YOU FOR YOUR PURCHASE!

PARTS AND HARDWARE,

PARTS LIST

NO.	DESCRIPTION	IMAGE	Q'TY
Α	Headboard		1
В	Side rail		2
С	Foot board		1
D	Center Support		1
Е	Center Leg		1
F	Slat Set		2

HARDWARES LIST

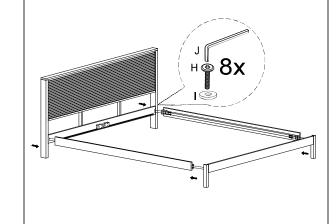
NO.	DESCRIPTION	IMAGE	Q'TY
н	ALLEN BOLT(20x8)MM		8
ı	WASHER(8MM)	0	10
J	ALLEN KEY(5MM)		1
К	ALLEN KEY(6MM)		1
L	ALLEN BOLT(M125X8)		1
М	HEX NUT (8MM)		1

NOTES.

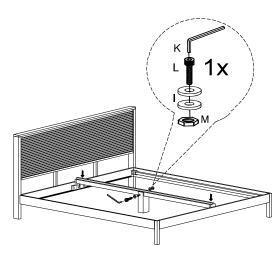
Thank you for purchasing this quality product! Be sure to check all packing material carefully for small part that may have come loose inside the carton during shipping.

CAUTION: The item is heavy, assembly should be performed by four people.

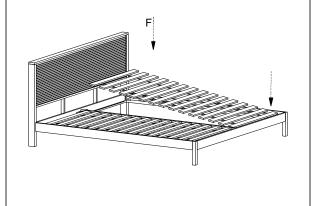
STEP 1.



STEP 2.



STEP 3.



STEP 4.

