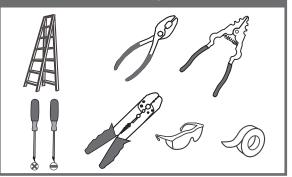


Installation Guide For Style PCKR1508EK

Tools Required



Light Source

LED

Fixture Height Adjustable 15" to 111"

⚠ Warnings and Cautions

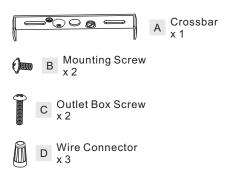
Turn off the electricity at the circuit breaker before installation. Consult a licensed electrician if in doubt about installation.

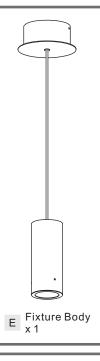
Package Contents

Preparation: Identify and inspect all parts before beginning the installation.

Missing or damaged parts? Contact your original place of purchase.

PARTS BAG





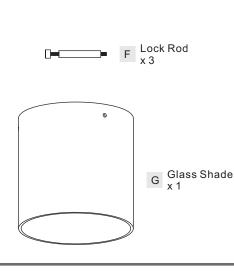


Table of Contents



