

COBALT SERIES

COMMERCIAL AND RESIDENTIAL LED DOWNLIGHTING

The Cobalt Series is a family of commercial and residential LED downlights comprised of five different styles integrating the latest COB technology. An excellent choice for any project, Cobalt has design specific luminaires for applications as diverse as sloped ceiling, high ceiling, shallow plenum, retrofit and more.

Cobalt Click retrofit luminaires produce up to 1000lm and offer white dimming and comfort dim options. Cobalt High Lumen can produce up to 2000 lumens from a dedicated IC or non-IC housing. Cobalt Adjustable and Cobalt Elbow retrofit luminaires allow aiming flexibility from below the ceiling while never exposing ceiling cavity. Cobalt Shallow features an IC Air-Tight housing with a depth of just 2-5/8".

CONSISTENCY

Cobalt Series features color consistency across the line. Whether the application is high-ceiling or wall wash, 4", 5" or 6", square or round aperture, all luminaires have consistent color. Cobalt uses the latest COB technology for long lasting color consistency to meet design specifications for any job, large or small.

QUALITY

Cobalt LED Downlights are backed by a 5-year limited warranty. Our Commerce, CA facility has state-of-the-art testing equipment to ensure that each unit meets our exacting quality standards. Additionally, most Cobalt downlights are ENERGY STAR® certified. With over one million units already in operation, we are confident the end user will appreciate the performance and energy savings.

VERSATILITY

Cobalt "Click" allows the customer or distributor to easily change the reflector to meet design or changing criteria. Available in Triac/ELV or 0-10V dimming, 120 or 277V, eight finish selections, 4", 5" and 6" apertures in square or round, wall-wash, baffle, reflector, the Cobalt series is perfect for residential and light commercial retrofit, new construction and remodel applications.



COBALT SERIES COMPARISON CHART

FAMILY	COBALT CLICK	COBALT HIGH LUMEN	COBALT SHALLOW	COBALT ADJUSTABLE	COBALT ELBOW
SERIES	NLCBC2	NLCB2	NLCBS	NLCBC-x69	NLCBC-470
APPLICATION	Residential, Light Commercial	High Ceilings, Commercial	Shallow Plenum, Multi-Family	Sloped Ceiling, Wall Wash	Wall Wash, Picture / Art
FIELD CHANGEABLE Trim	Yes	Yes	Yes	No	No
LUMENS / WATTAGE	750lm / 10W or 1000lm / 12W	1500lm / 22W or 2000lm / 28W-30W	850lm / 13.5W or 1250lm / 16.5W	900lm / 12W or 1000lm / 14W	800lm / 13W
REFLECTOR STYLE	Reflector, Baffle or Square	Reflector, Baffle or Square	Reflector, Baffle or Square	Adjustable	Adjustable Elbow
EYELID / OVERSIZE RING Option	Yes	Yes	No	No	No
APERTURES 4", 5" and 6"		6"	4"	4", 5" and 6"	4"
LED TYPE	Signify® COB	Cree® COB	Cree® COB	Cree® COB	Cree® COB
2700K, 3000K, 3500 4000K or Comfort E (3100K-1700K)/90+0		2700K, 3000K, 3500K or 4000K / 90+ CRI	2700K, 3000K, 3500K or 4000K / 90+ CRI	2700K, 3000K, 3500K or 4000K / 90+ CRI	2700K, 3000K, 3500 or 4000K / 90+ CRI
LUMENS PER WATT	81-90	66-71	65-80	70-75	62
RETROFIT AVAILABLE	Yes	No	No	Yes	Yes
DEDICATED HOUSING	No	Yes (IC and non-IC)	Yes (IC Air-Tight)	No	No
REMODEL	Yes	Yes	No	Yes	Yes
FIRE BOX Compatible	Yes	No	No	Yes	Yes
DIMMABLE	Triac, ELV or 0-10V	Triac, ELV or 0-10V	Triac, ELV or 0-10V	Triac, ELV or 0-10V	Triac or ELV
277V OPTION	Yes	Yes	Yes	Yes	Yes, with housing
LISTING	Wet	Wet	Wet	Damp	Damp
EMERGENCY UNIT	Yes	Yes	No	Yes	Yes
LIMITED WARRANTY	5 Year	5 Year	5 Year	5 Year	5 Year

COBALT CLICK SERIES RETROEIT

Each Cobalt retrofit includes a medium base socket for easy retrofitting

4" RETROFIT 7501 M OR 10001 M



NLCBC2-451 4" Deep Reflector BB, BW, BZBZ, COCO, DW, HZW, MPW, NN, WW



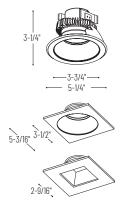
NLCBC2-452 4" Deep Baffle BB, BW, BZBZ, MPW, NN, WW



NLCBC2-453 4" Square Round BZBZ, DW, HZW, MPW, WW



NLCBC2-456 4" Square Regress BB, BW, BZBZ, HZW, MPW, NN, PW, WW



SERIES / REFLECTOR TYPE	COLOR TEMP / CRI	FINISH		LUMENS	/ WATTAGE	DIMMING -	+ EMERGENCY
NLCBC2-451 Deep Reflector	27 2700K / 90 CRI	BB	Black with Black Flange	(blank)	750lm / 10W	(blank)	120V Triac / ELV
NLCBC2-452 Deep Baffle	30 3000K / 90 CRI	BW	Black with White Flange	/10	1000lm / 12W	EM	Remote Emergency
NLCBC2-453 Square Round	35 3500K / 90 CRI	BZBZ	Bronze with Bronze Flange				(requires Nora EM housing)
NLCBC2-456 Square Regress	40 4000K / 90 CRI	COCO	Copper with Copper Flange			LE4	120V 0-10V / Triac; 277V 0-10V
units are cUI us classified for use with	CD Comfort Dim	DW	Diffused Clear with White Flange				(requires Nora 4W housing)
Nora dedicated housings and housings by others. Each unit ships with a me-		HZW	Haze with White Flange			LE4EM	LE4 w/ Remote Emergency
	Comfort Dim available	MPW	Matte Powder White				(requires Nora 6WEM housing)
dium base socket kit for retrofitting.	in 750lm only	NN	Natural Metal with Natural Metal Flange				
		PW	Pewter with White Flange (456 only)				
		ww	White with White Flange				

LED Cobalt Click luminaires are cULus classified for use in existing IC or non-IC housings manufactured by Nora and others. The units produce up to 1000 lumen output and integrate an array of LEDs, giving bright spectacular light output and low power consumption.

ELECTRICAL:

Voltage: 120V or 277V

Lumens / Wattage: 750lm / 10W or 1000lm / 12W Color Temperature: 2700K, 3000K, 3500K, 4000K or

Comfort Dim (3100K-1700K) Color Rendering Index: 90+ CRI Operating Temperature: 0° C~25°C Dimming: Triac, ELV or 0-10V

COMFORT DIM:

Comfort Dim color tunes the temperature from a bright 3100K, to a romantic and comfortable 1700K on a gradual, even curve. Available in 750lm only.

Cobalt retrofit series includes medium base screw-socket adapter (NRA-211SM) for retrofitting into existing medium base downlight housings. GU24 socket adapter is available for use with GU24 housings, must specify NRA-212SM.

INSTALLATION: Two steel, spring mounting blades allow for easy and secure mounting in most 4" housings.

CONSTRUCTION: Unitized Thermal Management system (UTM) provides exceptional cool operation exceeding all industry standards. "Click" system allows trims to be easily changed in the field.

ACCESSORIES:

NLCBC-4EYELID(finish) - Round eyelid used to convert round reflector or baffle to half moon wall wash trim. Available in black, bronze, matte powder white or white. NLCBC-40R(finish) - Round oversize ring used to cover ceiling cut-outs up to 6". Available in black, bronze, matte powder white or white.

NLCBC2-4DR(finish) - Frosted round decorative ring ships with white reflector. Available in amber, blue, red or white.

LISTING & WARRANTY:

- · cULus Classified for Wet Locations
- · Certified to the high efficacy requirements of California Title 24 JA8-2019
- · ENERGY STAR certified
- · 5-Year Limited Warranty











mfort**Dim**



COMPATIBLE HOUSINGS:

New Construction

NHIC-4LMRAT 4" ICAT Dedicated LED

NHIC-4LMRAT/EM 4" ICAT Dedicated LED for EM NHIC-4LMRAT/4W 4" ICAT Dedicated LED for LE4 NHIC-4LMRAT/6WEM 4" ICAT Ded. LED for LE4EM NHIC-4LMRAT/277 4" ICAT Dedicated LED, 277V

Includes step-down transformer. Converts 277V to 120V

NHICCP-4LMRAT 4" Chicago Plenum LED Dedicated NFBIC-4LMRATA 4" ICAT Dedicated LED Fire Box NFBIC-4LMRATA/4W 4" ICAT LED Fire Box for LE4

NSIC-401QAT 4" ICAT Line Voltage

NFBIC-4INCATA 4" ICAT Line Voltage Fire Box

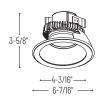
NS-4010AT 4" AT Line Voltage NHIC-4G24AT 4" ICAT GU24

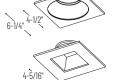
NHRIC-4LMRAT 4" Remodel ICAT Dedicated LED NSRIC-4040AT 4" Remodel ICAT Line Voltage NSR-4040AT 4" Remodel AT Line Voltage NHRIC-4G24AT 4" Remodel ICAT GU24



RETROFIT COBALT CLICK SERIES

7501 M OR 10001 M **5" RETROFIT**







NLCBC2-551 5" Deep Reflector BB, BZBZ, COCO, DW, HZW, MPW, NN, WW



NLCBC2-552 5" Deep Baffle BB, BZBZ, MPW, NN, WW



NLCBC2-553 5" Square Round BZBZ, DW, HZW, MPW, WW



NLCBC2-556 5" Square Regress BB, BZBZ, HZW, MPW, NN, PW, WW

COBALT CLICK SERIES 5" 750LM OR 1000LM RETROFIT

SERIES / REFLECTOR TYPE	COLOR TEMP / CRI	FINISH		LUMENS	/ WATTAGE	DIMMING -	+ EMERGENCY
NLCBC2-551 Deep Reflector	27 2700K / 90 CRI	BB	Black with Black Flange	(blank)	750lm / 10W	(blank)	120V Triac / ELV
NLCBC2-552 Deep Baffle	30 3000K / 90 CRI		Bronze with Bronze Flange	/10	1000lm / 12W	EM	Remote Emergency
NLCBC2-553 Square Round	35 3500K / 90 CRI		Copper with Copper Flange				(requires Nora EM housing)
NLCBC2-556 Square Regress	40 4000K / 90 CRI	DW	Diffused Clear with White Flange			LE4	120V 0-10V / Triac; 277V 0-10V
units are cULus classified for use with	CD Comfort Dim	HZW	Haze with White Flange			1 F/ FM	(requires Nora 4W housing)
Nora dedicated housings and housings by others. Each unit ships with a me- dium base socket kit for retrofitting.	Comfort Dim available in 750lm only	MPW NN PW WW	Matte Powder White Natural Metal with Natural Metal Flange Pewter with White Flange (556 only) White with White Flange			LE4EM	LE4 w/ Remote Emergency (requires Nora 6WEM housing)

Example: NLCBC2-55130WW - 5" Cobalt Click Retrofit Deep Reflector, 750lm / 10W, 3000K / 90 CRI, White Reflector with White Flange

LED Cobalt Click luminaires are cULus classified for use in existing IC or non-IC housings manufactured by Nora and others. The units produce up to 1000 Lumen output and integrate an array of LEDs, giving bright spectacular light output and low power consumption.

ELECTRICAL:

Voltage: 120V or 277V

Lumens / Wattage: 750lm / 10W or 1000lm / 12W Color Temperature: 2700K, 3000K, 3500K, 4000K or

Comfort Dim (3100K-1700K) Color Rendering Index: 90+ CRI Operating Temperature: 0° C~25°C Dimming: Triac, ELV or 0-10V

COMFORT DIM:

Comfort Dim color tunes the temperature from a bright 3100K, to a romantic and comfortable 1700K on a gradual, even curve. Available in 750lm only.

RETROFIT:

Cobalt retrofit series includes medium base screw-socket adapter (NRA-211SM) for retrofitting into existing medium base downlight housings. GU24 socket adapter is available for use with GU24 housings, must specify NRA-212SM.

INSTALLATION: Two steel, spring mounting blades allow for easy and secure mounting in most 5" housings.

CONSTRUCTION: Unitized Thermal Management system (UTM) provides exceptional cool operation exceeding all industry standards. "Click" system allows trims to be easily changed in the field.

ACCESSORIES:

NLCBC-5EYELID(finish) - Round eyelid used to convert round reflector or baffle to half moon wall wash trim. Available in black, bronze, matte powder white or white. NLCBC-50R(finish) - Round oversize ring used to cover ceiling cut-outs up to 7-1/8". Available in black, bronze, matte powder white or white.

NLCBC2-5DR(finish) - Frosted round decorative ring ships with white reflector. Available in amber, blue, red or white.

LISTING & WARRANTY:

- · cULus Classified for Wet Location
- \cdot Certified to the high efficacy requirements of California Title 24 JA8-2019
- · ENERGY STAR certified
- · 5-Year Limited Warranty





















COMPATIBLE HOUSINGS:

New Construction

NHIC-5LMRAT 5" ICAT Dedicated LED

NHIC-5LMRAT/EM 5" ICAT Dedicated LED for EM NHIC-5LMRAT/4W 5" ICAT Dedicated LED for LE4 NHIC-5LMRAT/6WEM 5" ICAT Ded. LED for LE4EM NHIC-5LMRAT/277 5" ICAT Dedicated LFD, 277V Includes step-down transformer. Converts 277V to 120V

NFBIC-5LMRATA 5" ICAT Dedicated LED Fire Box NHIC-527LMRAT 5" Shallow ICAT Dedicated LED

NHIC-501QAT 5" ICAT Line Voltage

NFBIC-SINCATA 5" ICAT Line Voltage Fire Box NHIC-5270AT 5" Shallow ICAT Line Voltage

NH-5010 5" Non-IC Line Voltage NHIC-5G24ATFL 5" ICAT GU24

Remodel

NHRIC-5LMRAT 5" Remodel ICAT Dedicated LED NHRIC-527LMRAT 5" Remodel Shallow ICAT Ded. LED NHRIC-5040AT 5" Remodel ICAT Line Voltage NHRIC-527QAT 5" Remodel Shallow ICAT Line Voltage NHR-5040 5" Remodel Non-IC Line Voltage



COBALT CLICK SERIES RETROFIT

Each Cobalt retrofit includes a medium base socket for easy retrofitting

6" RETROFIT 7501 M OR 10001 M



NLCBC2-651

6" Deep Reflector BB, BW, BZBZ, COCO, DW, H7MPW, H7W, MPW, NN, WW

NLCBC2-652 6" Deep Baffle

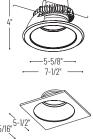
BB, BW, BZBZ, MPW, NN, WW

NLCBC2-653

6" Square Round BZBZ, DW, HZW, MPW, WW

NLCBC2-656

6" Square Regress BB, BW, BZBZ, HZW, MPW, NN, PW, WW





COBALT CLICK SERIES 6" 750LM OR 1000LM RETROFIT

SERIES / REFLECTOR TYPE	COLOR TEMP / CRI FI	INISH	LUMENS / WATTAGE	DIMMING + EMERGENCY
NLCBC2-651 Deep Reflector NLCBC2-652 Deep Baffle NLCBC2-653 Square Round NLCBC2-656 Square Regress units are cULus classified for use with Nora dedicated housings and housings by others. Each unit ships with a me- dium base socket kit for retrofitting.	30 3000K / 90 CRI B B S 35 3500K / 90 CRI CD Comfort Dim Comfort Dim available in 750lm only N P P	BB Black with Black Flange BW Black with White Flange Bronze with Bronze Flange COCO Copper with Copper Flange DW Diffused Clear with White Flange IZMPW Haze with Matte Powder White Flange HAZE With White Flange MATTER OWNER WHITE MATTER OWNER WITH WHITE MATTER OWNER WHITE MA	(blank) 750lm / 10W /10 1000lm / 12W	(blank) 120V Triac / ELV EM Remote Emergency (requires Nora EM housing) LE4 120V 0-10V / Triac; 277V 0-10V (requires Nora 4W housing) LE4EM LE4 w/ Remote Emergency (requires Nora 6WEM housing)

Example: NLCBC2-65130WW - 6" Cobalt Click Retrofit Deep Reflector, 750lm / 10W, 3000K / 90 CRI, White Reflector with White Flange

LED Cobalt Click luminaires are cULus classified for use in existing IC or non-IC housings manufactured by Nora and others. The units produce up to 1000 lumen output and integrate an array of LEDs, giving bright spectacular light output and low power consumption.

ELECTRICAL:

Voltage: 120V or 277V

Lumens / Wattage: 750lm / 10W or 1000lm / 12W Color Temperature: 2700K, 3000K, 3500K, 4000K or

Comfort Dim (3100K-1700K) Color Rendering Index: 90+ CRI Operating Temperature: $0^{\circ}\text{C} \sim 25^{\circ}\text{C}$ Dimming: Triac, ELV or 0-10V

COMFORT DIM:

Comfort Dim color tunes the temperature from a bright 3100K, to a romantic and comfortable 1700K on a gradual, even curve. Available in 750lm only.

RETROFIT:

Cobalt retrofit series includes medium base screw-socket adapter (NRA-211SM) for retrofitting into existing medium base downlight housings. GU24 socket adapter is available for use with GU24 housings, must specify NRA-212SM.

INSTALLATION: Two steel, spring mounting blades allow for easy and secure mounting in most 6" housings.

CONSTRUCTION: Unitized Thermal Management system (UTM) provides exceptional cool operation exceeding all industry standards. "Click" system allows trims to be easily changed in the field.

ACCESSORIES:

NLCBC-6EYELID(finish) - Round eyelid used to convert round reflector or baffle to half moon wall wash trim. Available in black, bronze, matte powder white or white. NLCBC-60R(finish) - Round oversize ring used to cover ceiling cut-outs up to 8-1/4". Available in black, bronze, matte powder white or white.

NLCBC2-6DR(finish) - Frosted round decorative ring ships with white reflector. Available in amber, blue, red or white. NLCBC2-6DDFW - Frosted white round decorative dome ships with white reflector.

LISTING & WARRANTY:

- · cULus Classified for Wet Location
- · Certified to the high efficacy requirements of California Title 24 JA8-2019
- · FNFRGY STAR certified
- · 5-Year Limited Warranty













mfort**Dim**



COMPATIBLE HOUSINGS:

New Construction

NHIC-6LMRAT 6" ICAT Dedicated LED

NHIC-6LMRAT/EM 6" ICAT Dedicated LED for EM

NHIC-6LMRAT/4W 6" ICAT Dedicated LED for LE4

NHIC-6LMRAT/6WEM 6" ICAT Ded. LED for LE4EM NHIC-6LMRAT/277 6" ICAT Dedicated LFD, 277V

Includes step-down transformer. Converts 277V to 120V

NHICCP-6LMRAT 6" Chicago Plenum LED Dedicated

NFBIC-6LMRATA 6" ICAT Dedicated LED Fire Box

NFBIC-6LMRATA/4W 6" ICAT Ded. LED Fire Box for LE4

NHIC-27LMRAT 6" Shallow ICAT Dedicated LED

NHIC-17QAT 6" ICAT Line Voltage

NFBIC-6INCATA 6" ICAT Line Voltage Fire Box


NHIC-27QAT 6" Shallow ICAT Line Voltage

NH-260 6" Non-IC Line Voltage

NHIC-6G24ATFL 6" ICAT GU24


NHRIC-6LMRAT 6" Remodel ICAT Dedicated LED NHRIC-27LMRAT 6" Shallow Remodel ICAT Ded. LED NHRIC-170AT 6" Remodel ICAT Line Voltage NHRIC-270AT 6" Shallow Remodel ICAT Line Voltage NHR-260 6" Remodel Line Voltage





COBALT HIGH LUMEN SERIES COMMERCIAL AND RESIDENTIAL

6" HOUSING 1500LM OR 2000LM



RIES / APERTI	URE	LUMENS / WATTAGE	VOLTAGE	OPTION	NAL EMERGENCY
NHICCB-6	ICAT New Construction	15 1500lm / 22W 20 2000lm / 28W	LE4 120/277V input; Triac, ELV or 0-10V	PEM	Pre-wired for Emergency Battery (specify battery and test switch separately)
NHCB-6	Non-IC New Construction	15 1500lm / 22W 20 2000lm / 30W	LE6 120-277V input; 0-10V dimming	/EM	Emergency with Remote Test Switch
NHRCB-6	Non-IC Remodel	15 1500lm / 22W 20 2000lm / 30W	LE1 120V input; 0-10V dimming LE2 277V input; 0-10V dimming		

Cobalt High Lumen LED dedicated new construction and remodel housings allow our Cobalt High Lumen reflectors to produce up to 2000 lumens. The reflectors looks identical to a 6" Cobalt from below the ceiling, but produce an incredible 1500 or 2000 lumens at 90+CRI for higher ceiling applications.

ELECTRICAL:

Voltage: 120V or 277V Lumens: 1500lm or 2000lm Wattage: Varies by housing Color Rendering Index: 90+ CRI

Color Temperature: 2700K, 3000K, 3500K, 4000K Dimming: Triac, ELV or 0-10V (must specify)

CONSTRUCTION:

Housing: High quality, die-cut 0.040 aluminum one-piece frame. Arm consisting of 0.050 structural steel connects remodel housing with junction box.

Reflector: Aluminum spun reflector with deep set diffused lens for excellent visual comfort while providing high lumen output.

INSTALLATION:

New Construction: Bar hangers are adjustable to 24-1/2" and can be repositioned 90 degrees. Bar hangers are slotted for T-bar installations.

Remodel: High-tension tempered steel springs secure remodel housings evenly to the ceiling. Accomodates ceiling thicknesses from 1/2" to 1-1/4".

MINIMUM CLEARANCES: Non-IC fixtures require minimum clearances of 3" from thermal insulation and 1/2" from adjacent building components. IC rated housings require no minimum clearance.

EMERGENCY OPTION: Emergency back-up operates LED for a minimum of 90 minutes. IC Air-Tight housing requires a remote battery, specify NEPK-07LEDUNV.

LISTING & WARRANTY:

- · cULus Listed for Wet Location
- Meets or exceeds ASTM-283 Air-Tight Requirements (IC housing only)
- · ENERGY STAR certified
- Certified to the high efficacy requirements of California Title 24 JA8-2019 (IC housing only)
- · 5 Year Limited Warranty













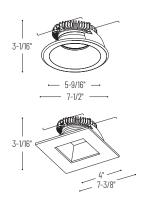






COMMERCIAL AND RESIDENTIAL COBALT HIGH LUMEN SERIES

15001 M OR 20001 M 6" REFLECTORS









NLCB2-651 6" Reflector BB, BW, BZBZ, COCO, DW, HZW, MPW, NN, WW

NLCB2-652 6" Baffle BB, BW, BZBZ, MPW, NN, WW

NLCB2-653 6" Square w/Round Aperture BZBZ, DW, HZW, MPW, WW

NLCB2-656 6" Square Regress BB, BW, BZBZ, HZW, MPW, NN, PW, WW

COBALT HIGH LUMEN SERIES 6" REFLECTORS REQUIRES NHICCB-6, NHCB-6 OR NHRCB-6 HOUSING

SERIES / APERTURE	REFLECTOR TYPE	LUMENS	COLOR TEMP	FINISH
NLCB2-6	51 Round Reflector	15 1500lm	27 2700K	BB Black w/Black Flange
	52 Round Baffle	20 2000lm	30 3000K	BW Black w/White Flange
	53 Square with Round Aperture		35 3500K	BZBZ Bronze w/Bronze Flange
	56 Square with Square Aperture		40 4000K	COCO Copper w/Copper Flange
			10 100011	DW Diffused Clear w/White Flange
				HZW Haze w/White Flange
				MPW Matte Powder White w/Matte Powder White Flange
				NN Nat Metal w/Nat Metal Flange
				PW Pewter w/White Flange (656 only)
				WW White w/White Flange

Beam Diameter

13'-5"

20'-1"

26'-11"

33'-7"

40'-4"

Example: NLCB2-6512035WW - 6" Cobalt High Lumen Round Reflector, 2000lm, 3500K, White Reflector with White Flange

Illuminance at a Distance

Luminaire

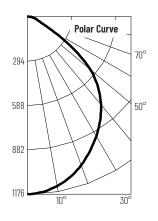
FC at Nadir

32.7fc

PHOTOMETRICS

Test Number: NTR1167 Part Number: NLCB2-6512040WW Lumens: 2495lm

Wattage: 27.58W Efficacy: 90lpw CCT / CRI: 4000K / 90 CRI Spacing Criteria (0°-180°): 1.18 Spacing Criteria (90°-270°): 1.18



	9'			14.5fc
	12'			8.2fc
	15'			5.2fc
	18'			3.6fc
	Candela	Table		Zona
	Vertical Angles	Cande	ela	Zor
l	0	1176	3	0-3

Candela	Table
Vertical Angles	Candela
0	1176
5	1172
15	1102
25	984
35	844
45	668

Zonal Lun	Zonal Lumen Summary						
Zone	Lumens	% Luminaire					
0-30	875	35.1					
0-40	1402	56.2					
0-60	2252	90.3					
0-90	2470	99					
90-180	24	1					
0-180	2495	100					





NLCBC-6EYELIDB NLCBC-6EYELIDBZ **NLCBC-6EYELIDMPW** Round Eyelid, Black Round Eyelid, Bronze Round Eyelid, Matte Powder White

NLCBC-6EYELIDW

Round Eyelid, White



NLCBC-60R-B NLCBC-60R-BZ NLCBC-60R-MPW Round Oversize Ring, Black Round Oversize Ring, Bronze Round Oversize Ring,

NLCBC-60R-W

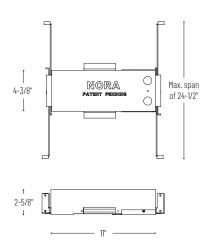
Matte Powder White Round Oversize Ring, White

COBALT SERIES COMMERCIAL AND RESIDENTIAL

4" SHALLOW IC AIR-TIGHT HOUSING 850LM OR 1250LM



NHSIC-4 4" Cobalt Shallow IC Air-Tight New Construction Housing



SERIES / APERTURE	LUMENS / WATTAGE	VOLTAGE
NHSIC-4 4" Shallow IC Air-Tight New Construction	85 850lm / 13.5W	LE3LT 120V input; Triac / ELV Dimming
	12 1250lm / 16.5W	LE4LT 120-277V input; Triac / ELV / 0-10V Dimming

Shallow, specification grade, IC air-tight new construction housing that is only 2-5/8" tall. The patent pending driver design allows complete accessibility from below the ceiling. Dedicated reflectors are available in multiple finishes and lumens outputs, in round and square apertures. Cobalt family utilizes the latest COB LED technology throughout, for consistent and uniform appearance.

ELECTRICAL:

Voltage: 120V or 120-277V

Lumens / Wattage: 850lm / 13.5W or 1250lm / 16.5W

Color Rendering Index: 90+ CRI

Color Temperature: 2700K, 3000K, 3500K, 4000K

LED: Cree® COB

Dimming: Triac, ELV or 0-10V dimming

CONSTRUCTION:

Housing: Heavy gauge welded 0.04" steel housing with two inner boxes adjusts from 3/8" to 1-1/4" maximum ceiling thickness. Suitable for contact with insulation. Patent pending movable driver compartment for easy access to driver after installation.

Reflector: Aluminum spun reflector with deep set diffused lens for excellent visual comfort while providing high lumen output. The deep reflector places the LED optics deeper, increasing the visual comfort and reduces COB board images when off. Available in round reflector, baffle, square/round and square/square styles

INSTALLATION:

New Construction: Bar hangers are adjustable to 24-1/2" and can be repositioned 90 degrees. Bar hangers are slotted for T-bar installations.

MINIMUM CLEARANCES: IC housings are rated for direct contact with thermal insulation and does not have any minimum clearance requirements.

LISTING & WARRANTY:

- · cULus Listed for Wet Location
- · Meets or exceeds ASTM-283 Air-Tight Requirements
- · ENERGY STAR certified
- Certified to the high efficacy requirements of California Title 24 JA8-2019
- · 5 Year Limited Warranty

















COMMERCIAL AND RESIDENTIAL COBALT SERIES

850LM OR 1250LM 4" SHALLOW IC AIR-TIGHT REFLECTORS



ERIES / APERTURE	REFLECTOR TYPE	LUMENS / WATTAGE	COLOR TEMP	FINISH
ILCBS-4	 W51 Round Reflector W52 Round Baffle 53 Square with Round Aperture 56 Square with Square Aperture 	85 850lm / 13.5W 12 1250lm / 16.5W	27 2700K 30 3000K 35 3500K 40 4000K	BB Black w/Black Flange BW Black w/White Flange BZ Bronze w/Bronze Flange DW Diffused Clear w/White Flange DMPW Diffused Clear w/Matte Powder White Flange HMPW Haze w/Matte Powder White Flange HZW Haze w/White Flange MPW Matte Powder White NN Natural Metal w/Natural Metal Flange PW Pewter w/White Flange (456 only) WW White w/White Flange

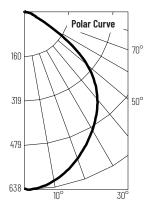
PHOTOMETRICS

Test Number: NTR1177

Part Number: NLCBS-4W511240WW **Lumens:** 1330Im

Wattage: 15.4W
Efficacy: 86lpw
CCT / CRI: 4000K / 90 CRI
Spacing Criteria (0°-180): 1.16
Spacing Criteria (90°-270): 1.16

lluminance at a	luminance at a Distance						
Distance from Luminaire		FC at Nadir	Beam Diameter				
4'		39.7fc		9'			
6'		17.6fc		13'-7"			
8'		9.9fc		18'-1"			
10'		6.3fc		22'-7"			
12'		4.4fc		27'-1"			



Candela Table		
Vertical Angles	Landela	
0	634	
5	630	
15	591	
25	525	
35	449	
45	360	

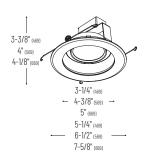
Zonal Lumen Summary			
Zone	Lumens	% Luminaire	
0-30	468	35.2	
0-40	749	56.3	
0-60	1212	91.2	
0-90	1320	99.3	
90-180	10	0.7	
0-180	1330	100	



RETROFIT COBALT ADJUSTABLE SERIES

Each Cobalt retrofit includes a medium base socket for easy retrofitting

900LM TO 1000LM 4", 5", 6" RETROFIT





NLCBC-469 4" Adjustable Reflector BB, BZBZ, HZN, HZW, MPW, WW



NLCBC-569 5" Adjustable Reflector BB, BZBZ, HZN, HZW, MPW, WW



NLCBC-669 6" Adjustable Reflector BB, BZBZ, HZN, HZW, MPW, WW

APERTURE / LUMENS / WATTAGE	REFLECTOR TYPE	COLOR TEMP	FINISH	DRIVER/DIMMING
NLCBC-4 4" / 900lm / 12W NLCBC-5 5" / 1000lm / 14W NLCBC-6 6" / 1000lm / 14W units are cULus classified for use with Nora dedicated housings and housings by others. Each unit ships with a medium pase socket kit for retrofitting.	69 Adjustable Reflector	27X 2700K 30X 3000K 35X 3500K 40X 4000K	BB Black with Black Flange BZBZ Bronze with Bronze Flange HZN Haze with Natural Metal Flange HZW Haze with White Flange MPW Matte Powder White WW White with White Flange	(blank) 120V Triac / ELV EM Remote Emergency (requires Nora EM housing)
NLCBC-4 4" / 900lm / 12W NLCBC-6 6" / 1000lm / 14W	69 Adjustable Reflector	30X 3000K 35X 3500K	HZW Haze with White Flange WW White with White Flange	LE4 120V 0-10V / Triac; 277V 0-10V (requires Nora 4W housing) LE4EM LE4 w/ Remote Emergency

Example: NLCBC-46935XWW - 4" Cobalt Adjustable Retrofit, 3500K, White Reflector with White Flange

Cobalt Adjustable LED luminaires are cULus classified for use in existing IC or non-IC housings manufactured by Nora and others. The patent pending design rotates and adjusts while never exposing an opening or breaking the ceiling plane. The units provide 900 or 1000 Lumen output and rendering 90+ CRI. Cobalt LEDs integrate the latest from the Cree® COB family of LED arrays, giving bright spectacular light output and low power consumption. Excellent for wall washing, accenting and slope ceiling applications.

ELECTRICAL:

Voltage: 120V or 120-277V

Lumens / Wattage: 900lm / 12W (4")

1000lm / 14W (5" and 6") Color Rendering Index: 90+ CRI Operating Temperature: 0°C~25°C Dimming: Triac, ELV or 0-10V

RETROFIT:

Cobalt retrofit series includes medium base screwsocket adapter (NRA-211SM) for retrofitting into existing medium base downlight housings. GU24 socket adapter is available for use with GU24 housings, must specify NRA-212SM.

INSTALLATION: Friction Blades (4", 5") or Torsion Springs (6").

CONSTRUCTION: Aluminum spun reflector with deep set diffused lens.

ADJUSTABILITY: 358° rotate and 30° tilt.

OPTICS: Spot (included), Medium (included) and Flood optic (installed). TIR optics are available - see page 224.

LENS: Frosted (installed) and semi-frosted (included).

LISTING & WARRANTY:

- · cULus Classified for Damp Location
- \cdot UL Classified for use with most manufacturers IC and Non-IC housings
- · ASTM E283 for Air-Tight (with IC Housing)
- · RoHs compliant
- \cdot Certified to the high efficacy requirements of California Title 24 JA8-2019
- · ENERGY STAR certified
- · 5-Year Limited Warranty













COMPATIBLE HOUSINGS:

4" HOUSINGS

NHIC-41 MRAT NHIC-4LMRAT/EM

NHIC-4LMRAT/4W NHIC-4LMRAT/6WEM

NHICCB-4LMRAT

MFBIC-4LMRATA NFBIC-4LMRAT/4W

NSIC-4010AT MFBIC-4INCATA NS-401QAT

NHIC-4G24AT NHRIC-4LMRAT NSRIC-404QAT

NSR-4040AT NHRIC-4G24AT 5" HOUSINGS

NHIC-5LMRAT NHIC-5LMRAT/EM MRBIC-5LMRATA NHIC-527LMRAT NHIC-5010AT MFBIC-5INCATA NHIC-5270AT NH-5010 NHIC-5G24ATFL


NHRIC-5LMRAT NHRIC-527LMRAT NHRIC-5040AT NHRIC-5270AT NHR-5040

(requires Nora 6WEM housing)

6" HOUSINGS NHIC-6LMRAT NHIC-6LMRAT/FM NHIC-6LMRAT/4W NHIC-6LMRAT/6WEM NHICCB-6LMRAT MFBIC-6LMRATA MFBIC-6LMRATA/4W NHIC-27LMRAT

NHIC-170AT MFBIC-6INCATA NHIC-270AT NH-26Q NHIC-6G24ATFL

NHRIC-6LMRAT NHRIC-27LMRAT NHRIC-170AT NHRIC-270AT NHR-26Q



RETROFIT COBALT ADJUSTABLE SERIES

8001 M **4" RETROFIT**







NLCBC-470 4" Round Adjustable Elbow BB, BZ, MPW, N, W



NLCBC-4870 4" Square Adjustable Elbow BB, BZ, MPW, N, W

COBALT ADJUSTABLE ELBOW SERIES 4" RETROFIT

APERTURE / LUMENS / WATTAGE	TRIM TYPE	COLOR TEMP	FINISH	DRIVER/DIMMING
NLCBC-4 4" / 800lm / 13W	70 Round Adjustable Elbow	27X 2700K	B/A Matte Black	(blank) 120V Triac / ELV
units are cULus classified for use	870 Square Adjustable Elbow	30X 3000K	BZ/A Bronze	EM Remote Emergency
with Nora dedicated housings and		35X 3500K	MPW/A Matte Powder White	(requires Nora EM housing)
housings by others. Retrofitting a medium base can requires removal		40X 4000K	N/A Natural Metal	
of socket.			W/A White	

Example: NLCBC-47030XB/A - 4" Cobalt Round Adjustable Elbow Retrofit, 800lm / 13W, 3000K, Black Finish

Cobalt LED Adjustable Elbow luminaires are cULus classified for use in existing IC or non-IC housings manufactured by Nora and others. The luminaires deliver over 800 lumens at 90+ CRI. Cobalt Elbow Series intergrates a Cree® COB family of LED arrays, giving bright spectacular light output and low power consumption. The adjustable elbow allows for greater aiming flexibility with 358° rotate and 75° tilt adjustment.

ELECTRICAL:

Voltage: 120VAC **Lumens:** 800lm / 13W

Color Temperature: 2700K, 3000K, 3500K or 4000K

Color Rendering Index: 90+ CRI Operating Temperature: 0° C~25 $^{\circ}$ C

Dimming: Triac / ELV

INSTALLATION: Friction Blades.

CONSTRUCTION: Cast aluminum.

ADJUSTABILITY: 358° rotate and 75° tilt.

OPTICS: Spot (included) and Narrow Flood optic (installed) are changeable from the front of the fixture

LISTING & WARRANTY:

- · cULus Classified for Damp Location when used with compatible frame-in
- · Certified to the high efficacy requirements of California Title 24 JA8-2019
- · 5-Year Limited Warranty















COMPATIBLE HOUSINGS:

New Construction

NHIC-4LMRAT 4" ICAT Dedicated LED NHIC-4LMRAT/277 4" ICAT Dedicated LED, 277V NHIC-4LMRAT/EM 4" ICAT Dedicated LED for EM NFBIC-4LMRATA 4" ICAT Dedicated LED Fire Box

NSIC-401QAT 4" ICAT Line Voltage NS-401QAT 4" AT Line Voltage NHIC-4G24AT 4" ICAT GU24

NHRIC-4LMRAT 4" Remodel ICAT Dedicated LED NSRIC-4040AT 4" Remodel ICAT Line Voltage NSR-4040AT 4" Remodel AT Line Voltage NHRIC-4G24AT 4" Remodel ICAT GU24



COBALT ACCESSORIES

COMPATIBLE WITH CLICK, HIGH LUMEN AND ADJUSTABLE SERIES



Round Eyelid

NLCBC-6EYELIDB

NLCBC-6EYELIDBZ

half moon wall wash trim.

NLCBC-4EYELIDB Black Eyelid for 4" NLCBC-4EYELIDBZ Bronze Eyelid for 4" NLCBC-4EYELIDMPW Matte Powder White Eyelid **NLCBC-4EYELIDW** White Eyelid for 4" **NLCBC-5EYELIDB** Black Eyelid for 5" NLCBC-5EYELIDBZ Bronze Eyelid for 5" **NLCBC-5EYELIDMPW** Matte Powder White Eyelid **NLCBC-5EYELIDW** White Eyelid for 5"

NLCBC-6EYELIDMPW Matte Powder White Eyelid White Eyelid for 6"

Round eyelid used to convert round reflector or baffle to

Black Eyelid for 6"

Bronze Eyelid for 6"

Compatible Series: Click (NLCBC2) and High Lumen (NLCB2)



Round Oversize Ring

NLCBC-60R-MPW

NLCBC-60R-W

NLCBC-40R-B Black Ring for 4" NLCBC-40R-BZ Bronze Ring for 4" NLCBC-40R-MPW Matte Powder White Ring for 4" NLCBC-40R-W White Ring for 4" NLCBC-50R-B Black Ring for 5" NLCBC-50R-BZ Bronze Ring for 5" NLCBC-50R-MPW Matte Powder White Ring for 5" NLCBC-50R-W White Ring for 5" NLCBC-60R-B Black Ring for 6" NLCBC-60R-BZ Bronze Ring for 6"

Round oversize ring used to cover ceiling large cut-outs. Compatible Series: Click (NLCBC2) and High Lumen (NLCB2)

White Ring for 6"

Matte Powder White Ring for 6"



Frosted Decorative Ring

NLCBC2-4DRFA	Frosted Amber Ring for 4"
NLCBC2-4DRFB	Frosted Blue Ring for 4"
NLCBC2-4DRFR	Frosted Red Ring for 4"
NLCBC2-4DRFW	Frosted White Ring for 4"
NLCBC2-5DRFA	Frosted Amber Ring for 5"
NLCBC2-5DRFB	Frosted Blue Ring for 5"
NLCBC2-5DRFR	Frosted Red Ring for 5"
NLCBC2-5DRFW	Frosted White Ring for 5"
NLCBC2-6DRFA	Frosted Amber Ring for 6"
NLCBC2-6DRFB	Frosted Blue Ring for 6"
NLCBC2-6DRFR	Frosted Red Ring for 6"
NLCBC2-6DRFW	Frosted White Ring for 6"

Frosted round decorative ring ships with white reflector. Compatible Series: Click (NLCBC2)



Frosted Decorative Dome

NLCBC2-6DDFW Frosted White Dome for 6"

Frosted round decorative dome ships with white reflector. Compatible Series: 6" Click (NLCBC2-6)



Premium TIR Optic for Cobalt Adjustable

 NLCBC-469TIR25
 25° Optic for 4" Cobalt Adjustable (NLCBC-469)

 NLCBC-469TIR45
 45° Optic for 4" Cobalt Adjustable (NLCBC-469)


 NLCBC-569TIR15
 15° Optic for 5" Cobalt Adjustable (NLCBC-569)

 NLCBC-669TIR15
 45° Optic for 6" Cobalt Adjustable (NLCBC-669)

 NLCBC-669TIR15
 15° Optic for 6" Cobalt Adjustable (NLCBC-669)

 NLCBC-669TIR45
 45° Optic for 6" Cobalt Adjustable (NLCBC-669)

Must specify ring finish: **B:** Black, **BZ:** Bronze, **HZ:** Haze, **MPW:** Matte Powder White or **W:** White Compatible Series: Adjustable





NORA LIGHTING, INC.

6505 Gayhart St. Commerce, CA 90040 TEL 323.767.2600 FAX 323.722.3677 www.NoraLighting.com

DOMESTIC FACILITIES:

Atlanta, GA Cincinnati, OH Dallas, TX Denver, CO Detroit, MI Los Angeles, CA Louisville, KY Nashville, TN NEW YORK, NY

INTERNATIONAL SALES:

6505 Gayhart St. Commerce, CA 90040 TEL 323.767.2600 FAX 323.722.3677

The products shown in this catalog are covered by USA and International patents. Specifications subject to change without notice.

© Copyright 2020 Nora Lighting, Inc. All rights reserved

