

PEARL SERIES 4" LED RECESSED RETROFIT



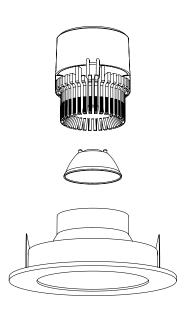






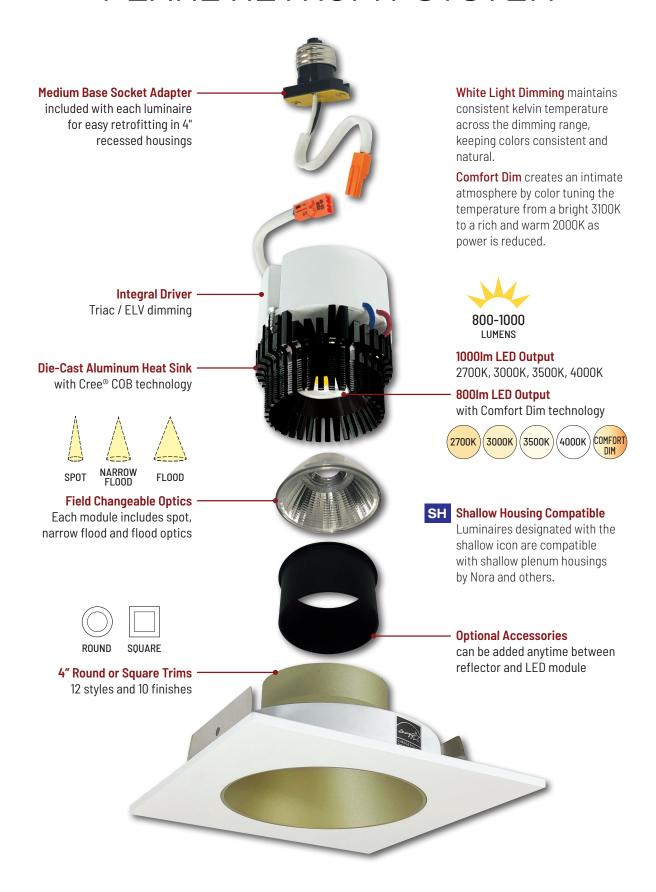



PEARL 4" LED RETROFIT



Pearl Recessed LED Retrofit luminaires are the high-end, quality solution for easy LED retrofitting in residential and light commercial applications. With a maximum height of just 4-1/2", Pearl can be retrofitted in most 4" IC and non-IC housings—including shallow! The dimmable Pearl luminaires produce over 1000 lumens with Cree COB LEDs or 800 lumens with Comfort Dim technology. Available in a beautiful array of fixed and adjustable styles in ten finishes, each Pearl includes three field changeable optics for maximum design control. Optional accessories can further customize the fixtures.

PEARL RETROFIT SYSTEM





PEARL SERIES 4" LED RETROFIT · DELIVER OVER 1000LM

Pearl LED Retrofit series is cULus classified for use in existing IC or non-IC housings manufactured by Nora and others. The 4" retrofit luminaires produce up to 1000 lumen output with optimal visual cut-off. Downlight and adjustable styles aim the light source.

ELECTRICAL:

Voltage: 120V

Lumens / Wattage: 1000lm / 12W (800lm w/ Comfort Dim)

Color Rendering Index: 90+ CRI

Color Temperature:

2700K, 3000K, 3500K, 4000K or Comfort Dim (3100K-2000K)

Dimming: Triac or ELV

COMFORT DIM: Comfort Dim color tunes the temperature from a bright 3100K, to a romantic and comfortable 2000K on a gradual, even curve. Available in 800lm only.

CONSTRUCTION:

Reflector/Module: Die-cast aluminum reflectors are threaded to mount LED module securely and dissipate heat away from light source. Three field-changeable optics are included with each luminaire: spot, narrow flood and flood (installed).

INSTALLATION: Compatible with Nora housings listed and most 4" IC and non-IC housings by others.

RETROFIT: Pearl retrofit series includes medium base socket adapter (NRA-21ISM) for retrofitting into existing medium base downlight housings. GU24 socket adapter is available for use with GU24 housings, must specify NRA-212SM.

LISTING & WARRANTY:

- cULus Classified for Wet Location (Adjustables are rated for damp locations)
- · ENERGY STAR certified
- · ROHS compliant
- · 5 Year Limited Warranty
- · Certified to the high efficacy requirements of California Title 24 JA8-2019

COMPATIBLE HOUSINGS:

Fire Box NFBIC-4LMRATA NFBIC-427LMRATA NFBIC-4INCATA	ICAT LED Dedicated Shallow ICAT LED Dedicated ICAT Line Voltage
New Construction	
NSIC-4LMRAT	Max. Adjust. ICAT LED Dedicated
NHIC-4LMRAT	ICAT LED Dedicated
NHIC-4LMRAT/277	ICAT LED Dedicated, 277V
	(includes step-down transformer)
NHIC-427LMRAT	Shallow ICAT LED Dedicated
NSIC-401QAT	ICAT Line Voltage
NS-401QAT	AT Line Voltage
NHIC-4G24AT1	ICAT GU24

Remodel

NHRIC-4LMRAT
NHRIC-427LMRAT
NSRIC-4040AT
NSR-4040AT
NHRIC-4G24AT¹
NHRIC-4G24AT¹

NHRIC-4G24AT¹

NHRIC-4G24AT¹

NHRIC-4G24AT¹

NHRIC-4G24AT¹

NHRIC-4G24AT¹

NHRIC-4G24AT¹

NHRIC-4G24AT¹

¹Requires NRA-212SM - GU24 adapter













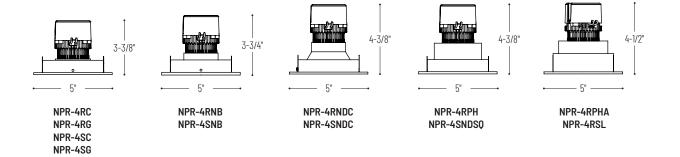




DEADI A" LEN DETDOEIT

APERTURE / SHAPE	REFLEC	TOR TYPE	COLOI	R TEMPERATURE / LUMENS	FINISH	
NPR-4R 4" Round	С	Adjustable Cone SH	27X	2700K / 1000lm	BB	Black / Black Flange
NPR-4S 4" Square	G	Adjustable Gimbal SH	30X	3000K / 1000Im	BMPW	Black / Matte Powder White Flange
	NB	Non-Adj. Bullnose	35X	3500K / 1000lm	BW	Black / White Flange
	NDC	Reflector w/Round Aperture	40X	4000K / 1000lm	BZ	Bronze / Bronze Flange
	PH	Non-Adj. Pinhole	CDX	Comfort Dim / 800lm	CHMPW	Champagne Haze / Matte Powder White Flange
	PHA	Adjustable Pinhole			CMPW	Specular Clear / Matte Powder White Flange
	SL	Adjustable Slot Aperture			HW	Haze / White Flange
	NDSQ	Reflector w/Square Aperture			HZMPW	Haze / Matte Powder White Flange
					MPW	Matte Powder White / Matte Powder White Flange
					NN	Natural Metal / Nat. Metal Flange
					ww	White / White Flange

Example: NPR-4RC30XWW - 4" Round Adjustable Cone Retrofit, 3000K / 1000lm, White with White Flange





SH NPR-4RC

4" Round Adjustable Cone Regress BB, BW, BZ, CHMPW, CMPW, HW, HZMPW, MPW, NN, WW 10°-35° Adjustable (determined by housing)



NPR-4RNB

4" Round Bullnose BB, BZ, MPW, NN, WW Non-Adjustable



NPR-4RPH

4" Round Pinhole BB, BMPW, HZMPW, MPW Non-Adjustable



SH NPR-4SC

4" Square Adjustable Cone Regress BB, BW, BZ, CHMPW, CMPW, HW, HZMPW, MPW, NN, WW 10°-35° Adjustable (determined by housing)



NPR-4SNB

4" Square Bullnose BB, BZ, MPW, NN, WW Non-Adjustable



NPR-4RPHA

4" Round Adjustable Pinhole BB, BMPW, HZMPW, MPW, WW 30° Adjustable



SH NPR-4RG

4" Round Adjustable Gimbal BB, BZ, MPW, NN, WW 10°-35° Adjustable (determined by housing)



NPR-4RNDC

4" Round Reflector w/ Round Aperture BB, BW, BZ, CHMPW, CMPW, HW, HZMPW, MPW, NN, WW Non-Adjustable



NPR-4RSL

4" Round Slot Aperture BB, BMPW, HZMPW, MPW 30° Adjustable



SH NPR-4SG

4" Square Adjustable Gimbal BB, BZ, MPW, NN, WW 10°-35° Adjustable (determined by housing)



NPR-4SNDC

4" Square Reflector w/ Round Aperture BB, BW, BZ, CHMPW, CMPW, HW, HZMPW, MPW, NN, WW Non-Adjustable



NPR-4SNDSQ

4" Square Reflector w/ Square Aperture BB, BW, BZ, CHMPW, HN, HW, HZMPW, MPW, WW Non-Adjustable

SH designates reflectors compatible with shallow housings

REFLECTOR FINISHES























BMPW BW BZ CHMPW CMPW

MPW

WW

PEARL SERIES COMPATIBLE NORA HOUSINGS

RETROFIT FOR ANY APPLICATION

LED Retrofit luminaires are compatible with most IC and non-IC housings by Nora and others including shallow plenum. When retrofitting into a shallow housing, specify Pearl reflector designated with SH icon.



New Construction Housings

NHIC-4LMRAT ICAT LED Dedicated NHIC-4LMRAT/277 ICAT LED Dedicated, 277V NS-4010AT AT Line Voltage

New construction applications with standard plenum ceilings.



Shallow New Construction Housings

SH NHIC-427LMRAT Shallow ICAT LED Dedicated

3-1/2" IC Air-Tight Shallow new construction housing allows for installations in shallow plenums.



Maximum Adjustability ICAT Housing

NSIC-4LMRAT Max Adjustability ICAT LED Dedicated

New construction housing allows reflectors to adjust up to 35°. Accommodates ceilings up to 1.75" thick with NSIC-4EXTC2 collar.



Remodel Housings

NHRIC-4LMRAT ICAT LED Dedicated NSRIC-4040AT ICAT Line Voltage NSR-404QAT AT Line Voltage NHRIC-4G24AT ICAT GU24 (req. NRA-212SM)

Remodel applications for standard plenum ceilings.



Shallow Remodel Housings

SH NHRIC-427LMRAT Shallow ICAT LED Dedicated

3-1/2" IC Air-Tight Shallow remodel housing allows for installations in existing shallow plenums.



New Construction ICAT Double Wall Housing

NSIC-4010AT

ICAT Line Voltage

Rated for direct contact with insulation (not spray foam or combustive materials).



cULus listed housing is fire rated for a minimum of two hours protection.

Fire Rated Line Voltage

SH NFBIC-427LMRATA

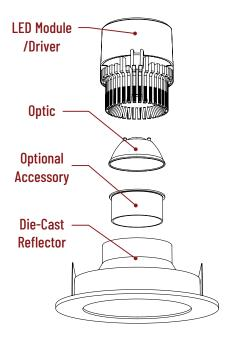
4-13/16" Fire rated new construction housing allows for installations in shallow plenums. cULus listed housing is fire rated for a minimum of two hours protection.

NFBIC-4INCATA

PEARL SERIES OPTICS AND ACCESSORIES

FIELD CHANGEABLE OPTICS

Pearl reflectors include spot, narrow flood and flood optics. Optics can be changed in the field by removing LED module from die-cast reflector. Premium TIR optics are not compatible with Comfort Dim LED modules.





Frosted Filter-Optic

 NIO-REFL15FR
 15° Reflector

 NIO-REFL25FR
 25° Reflector

 NIO-REFL38FR
 38° Reflector

 NIO-REFL60FR
 60° Reflector

Optic assemblies include specified optic and frosted lens. Frosted lenses can be installed with other optics.



Premium TIR Optics

NIO-REFLTIR15 Premium 15° TIR Optic NIO-REFLTIR25 Premium 25° TIR Optic

Premium TIR (total internal reflection) optics create optimal spot and narrow flood beam spreads. Not compatible with Comfort Dim (CDX) LED module.

ACCESSORIES

Pearl accessories can be added at any point in the design process. Accessories easily install between LED module and die-cast reflector. Luminaire will accommodate (1) hex louver and (1) collar accessory, no accessory holder required.



Translucent Deco Collar

NIO-AS14(color) 5/8" (15mm) depth
NIO-AS19(color) 3/4" (19mm) depth
NIO-AS26(color) 1" (24mm) depth
FINISH: BLU Blue; FR Frost; AM Amber; R Red

theme, match a theme or define a space.

Translucent collars color the aperture with the specified color while producing white general light. Collars are available in different lengths. Use to add interest, create a



Opaque Collar Snoot

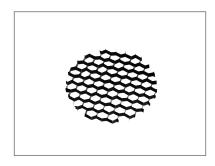
 NIO-AS14(color)
 5/8" (15mm) depth

 NIO-AS19(color)
 3/4" (19mm) depth

 NIO-AS26(color)
 1" (24mm) depth

COLOR: BLK Black; MPW Matte Powder White; WH White

Opaque snoot greatly reduces aperture brightness while preserving light output. (Note: Black snoot will reduce light).



Hex Cell Louver

NIO-HC

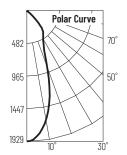
Hex cell louver subtlely reduces aperture brightness. It will also reduce light output by about 20%.

PEARL SERIES PHOTOMETRICS

ADJUSTABLE CONE: 1000LM / 3000K / 38° NFL

Item Number: NPR-4RC30XXWW

Lumens: 1275lm Wattage: 11.63W Efficacy: 110lpw



Zonal Lumen Summary					
Zone	Lumens	% Luminaire			
0-30	810	63.5			
0-40	1049	82.2			
0-60	1256	98.5			
0-90	1272	99.8			

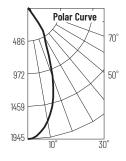
Candela Table				
Vertical Angles	Candela			
0	1929			
15	1850			
25	598			
35	425			
45	212			

Illuminance at a Distance				
Distance from Luminaire	FC at Madir			Beam Diameter
4'	121fc		2'-10"	
6'	ļ	53.6fc		4'-1"
8'		30.1fc		5'-6"
10'		19.3fc		6'-11"
12'		13.4fc		8'-4"

ROUND REFLECTOR: 1000LM / 3000K / 43° NFL

Item Number: NPR-4RNDC30XXWW

Lumens: 1194lm Wattage: 11.67W Efficacy: 102lpw



Zonal Lumen Summary					
Zone	Lumens	% Luminaire			
0-30	901	75.5			
0-40	1094	91.6			
0-60	1166	97.6			
0-90	1191	99.8			

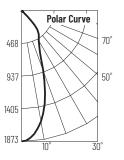
Candela Table				
Vertical Angles	Candela			
0	1945			
15	1441			
25	705			
35	335			
45	55			

Illuminance at a Distance				
Distance from Luminaire	FC at Nadir		Beam Diameter	
4'		122fc		3'-1"
6'		54fc		4'-8"
8'	30.4fc		6'-4"	
10'	19.4fc		7'-10"	
12'	13.5fc			9'-5"

BULLNOSE: 1000LM / 3000K / 39° NARROW FLOOD

Item Number: NPR-4RNB30XXWW

Lumens: 1258lm Wattage: 11.68W Efficacy: 108lpw



Zonal Lumen Summary				
Zone	Lumens	% Luminaire		
0-30	817	65		
0-40	1085	86.3		
0-60	1235	98.2		
0-90	1255	99.8		

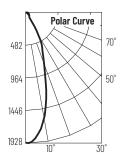
Candela Table				
Vertical Angles	Candela			
0	1873			
15	1302			
25	622			
35	432			
45	161			

Illuminance at a Distance					
Distance from Luminaire	FC at Nadir	Beam Diameter			
4'	117fc	2'-10"			
6'	52fc	4'-4"			
8'	29.3fc	5'-8"			
10'	18.7fc	7'-1"			
12'	13fc	8'-6"			

ADJUSTABLE GIMBAL: 1000LM / 3000K / 36° NFL

Item Number: NPR-4RG30XXWW

Lumens: 1091lm Wattage: 11.66W Efficacy: 94lpw



Zonal Lumen Summary					
Zone	Lumens	% Luminaire			
0-30	761	69.7			
0-40	868	79.5			
0-60	995	91.2			
0-90	1088	99.8			

Candela Table		
Vertical Angles	Candela	
0	1924	
15	1196	
25	583	
35	157	
45	81	

Illuminance at a Distance		
Distance from Luminaire	FC at Nadir	Beam Diameter
4'	120fc	2'-7"
6'	53.4fc	3'-11"
8'	30.1fc	5'-2"
10'	19.2fc	6'-6"
12'	13.4fc	7'-10"





NORA LIGHTING, INC.

6505 Gayhart St. Commerce, CA 90040 TEL 323.767.2600 FAX 323.722.3677 www.NoraLighting.com

DOMESTIC FACILITIES:

Atlanta, GA Cincinnati, OH Dallas, TX Denver, CO Detroit, MI Los Angeles, CA Louisville, KY Nashville, TN New York, NY

INTERNATIONAL SALES:

6505 Gayhart St. Commerce, CA 90040 TEL 323.767.2600 FAX 323.722.3677

The products shown in this catalog are covered by USA and International patents. Specifications subject to change without notice.