



HUBBARDTON FORGE.

2020 NEW PRODUCT SUPPLEMENT

| OUTDOOR | 2-19 |
|--------------------------------|-------|
| PENDANTS & CHANDELIERS | 20-67 |
| MINI PENDANTS | 68-80 |
| FLUSH / SEMI-FLUSH | 80-82 |
| HF REFLECTIONS SCONCES | 84-86 |
| SCONCES | |
| | |
| | 63 |
| | 84-87 |
| CUSTOMIZABLE & MODULAR DESIGNS | |

| ABACUS |
|--------|
| RAIN |

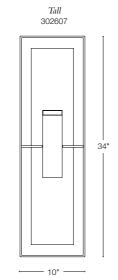
| INDOOR | FINISHES | | 89-91 |
|--------|-----------|----------|-----------|
| COASTA | L OUTDOOR | FINISHES | 92-93 |

| OUR CO | OMPANY | | 94-95 |
|--------|----------|----------|-----------|
| INDEX, | CREDITS, | WARRANTY | 96 |







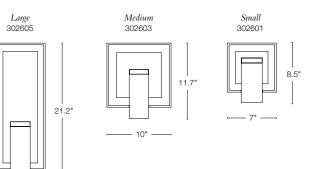


See website and Specification Book for all available options. All Designs and Images © 1989-2020 Hubbardton Forge®. All Rights Reserved.




SHADOW BOX TALL - 302607 - aluminum sconce 34" h x 10" w x 4" d - ADA - A15 bulbs (2), 60 W max shown: coastal black with coastal burnished steel accent

SHADOW BOX SIZES AVAILABLE



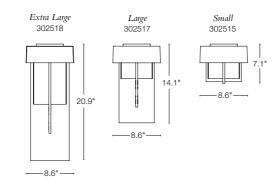
------ 7.5" ------



DOUBLE URSA LARGE 302507 - aluminum sconce 50.8" h x 9.5" w x 3.7" d - ADA - dedicated LED lamping shown: coastal burnished steel Finish



SHARD SCONCE SIZES AVAILABLE



SHARD EXTRA LARGE 302518 - aluminum sconce 20.9" h x 8.6" w x 3.5" d - ADA - dedicated LED lamping sHOWN: COASTAL DARK SMOKE FINISH







STRATUM



STRATUM DARK SKY FRIENDLY LARGE 302632 • aluminum sconce 21.8" h x 9.5" w x 3.7" d • ADA • dedicated LED lamping SHOWN: COASTAL BLACK FINISH WITH COASTAL GOLD ACCENT

DARK SKY FRIENDLY DESIGNS



STRATUM DARK SKY FRIENDLY SMALL 302630 • aluminum sconce 7.4" h x 9.5" w x 3.7" d • ADA • dedicated LED lamping shown: coastal black finish with coastal burnished steel accent

DARK SKY FRIENDLY DESIGNS

Dark Sky Friendly outdoor fixtures are designed with downward-facing only beams and reflections of light. The absence of up-light helps to minimize light pollution, protecting stargazing and wildlife for future generations.

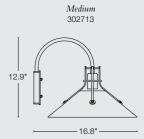


ERLENMEYER DARK SKY FRIENDLY 307716 • aluminum sconce 11.3" h x 5" w x 5.1" d • G9 halogen, 60 W max shown: coastal black finish with coastal gold accent



HENRY

HENRY DARK SKY FRIENDLY SCONCE SIZES AVAILABLE



Small 302711

HENRY DARK SKY FRIENDLY SMALL 302711 • aluminum sconce 10.5" h x 9.2" w x 10.4" d • Par20 wet location, 50 W max SHOWN: COASTAL BLACK FINISH

GLASS HENRY

HENRY WITH GLASS SHADE DESIGNS ARE AVAILABLE WITH CLEAR OR FROSTED GLASS SHADE OPTIONS.



HENRY WITH GLASS SHADE MEDIUM 363009 - aluminum pendant 8.7" h x 14.4" dia - A19 bulb, 100 W max SHOWN: COASTAL BRONZE FINISH WITH CLEAR GLASS



HENRY WITH GLASS SHADE MEDIUM 302714 - aluminum sconce 12.9" h x 14.4" w x 16.8" d - A19 bulb, 60 W max SHOWN: COASTAL BURNISHED STELL FINISH WITH CLEAR GLASS



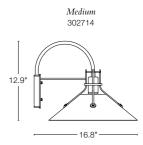
HENRY MEDIUM 363008 - aluminum pendant

8.7" h x 14.4" dia = A19 bulb, 100 W max shown: coastal burnished steel Finish

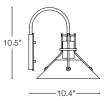


HENRY WITH GLASS SHADE SMALL 302709 - aluminum sconce 10.5" h x 9.2" w x 10.4" d - A19 bulb, 60 W max SHOWN: COASTAL DARK SMOKE FINISH WITH FROSTED GLASS

HENRY WITH GLASS SHADE SCONCE SIZES AVAILABLE



Small 302709



POMME

POMME 364201 • aluminum pendant 29.1" h x 30.4" dia • B bulbs (5), 60 W max shown: coastal gold finish with seeded clear glass, this page; opal glass, at right







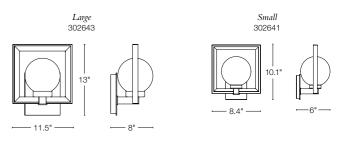


FRAME SMALL 302641 - aluminum sconce 10.1"h x 8.4" w x 6"d - B bulb, 60W max shown: coastal gold finish with opal glass




FRAME LARGE 302643 - aluminum sconce 13"h x 11.5" w x 8"d = B bulb, 60W max SHOWN: COASTAL DARK SMOKE FINISH WITH CLEAR WATER GLASS

FRAME SCONCE SIZES AVAILABLE

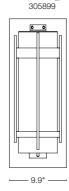


FRAME SCONCES ARE AVAILABLE WITH OPAL OR WATER GLASS GLOBES.



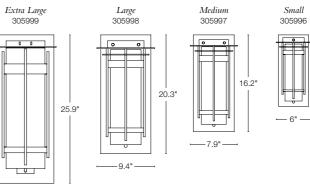






BANDED MEDIUM - 305897 aluminum sconce with seeded over opal glass 15.8"h x 7"w x 5.2"d - B bulb, 60 W max SHOWN: COASTAL GOLD FINISH

CAPPED BANDED SCONCE SIZES AVAILABLE

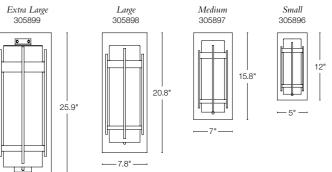


·---- 10.7" ------

·--- 6" ----



BANDED SCONCE SIZES AVAILABLE





BANDED LARGE WITH TOP PLATE LARGE

305998 - aluminum sconce with seeded over opal glass 20.3" h x 9.4" w x 8" d - B bulb, 60 W max SHOWN: COASTAL DARK SMOKE FINISH



BANDED OUTDOOR POST LIGHT - 345897 aluminum post light with seeded over opal glass 22.5"h x 7.25" dia - B bulb, 60 W max SHOWN: COASTAL DARK SMOKE FINISH



VERTICAL BAR LARGE = 307283 aluminum sconce with clear fluted over opal glass 23.5"h x 7.8"w x 6.8"d - B bulb, 60W max SHOWN: COASTAL DARK SMOKE FINISH

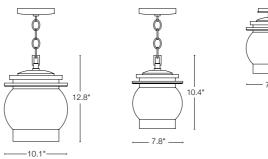
Large 307283 Medium 307282 18.8" 23.5" Ц ⊷ 6.5" → ·---- 7.8" -----

VERTICAL BAR SCONCE SIZES AVAILABLE

Small

╶<u></u>└└

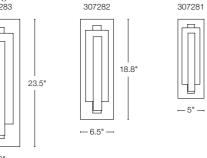
Large chain-hung Medium chain-hung 364345 364343

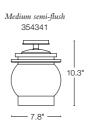


BAY CEILING-HUNG DESIGNS AVAILABLE

BAY GLASS OPTIONS INCLUDE CLEAR OR CLEAR WITH FROSTED CENTER FOR MORE BULB SHIELDING.

BAY MEDIUM 304342 - aluminum sconce 10.3"h x 7.8"w x 9"d - A19 bulb, 100W max SHOWN: COASTAL BURNISHED STEEL FINISH AND CLEAR GLASS

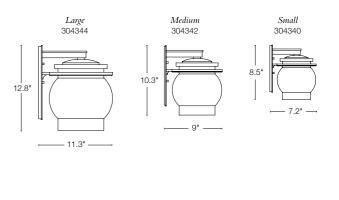






BAY MEDIUM 364343 - aluminum chain-hung 10.4"h x 7.8"dia = A19 bulb, 100W max shown: coastal black finish and clear with frost glass

BAY SCONCE SIZES AVAILABLE







HIBISCUS

HIBISCUS LARGE OUTDOOR 369455 • aluminum pendant 12.9" h x 24.7" w x 18.6" d • A19, 100 W max shown: coastal outdoor gold Finish





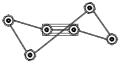
SPLASH 3-LIGHT = 138913 16.2"h x 18.1"w x 16.8"d = G9 bulbs (3), 35 W max shown: black finish

SPLAS






SPLASH 6-LIGHT - 138915 22.6" h x 50.8"w x 25.8" d - G9 bulbs (6), 35 W max shown: black finish



Bottom View

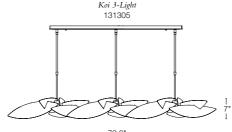




left - **KOI 3-LIGHT** - 131305 7" h x 70.6"w x 16.1"d - A19 bulbs (3), 100 W max shown: gold Finish



 $KOI\ I-LIGHT$ - 131300 $7^{*}h \times 30.6^{*}w \times 16.1^{*}d$ - A19 bulb, 100W max shown: VINTAGE PLATINUM FINISH





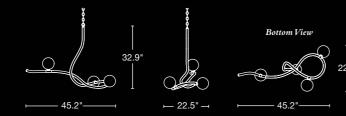
KOI 2-LIGHT - 131303 7" h x 50.6" w x 16.1"d = A19 bulbs (2), 100 W max shown: DARK SMOKE FINISH



KOI DESIGNS AVAILABLE

SLIDE

SLIDE • 139201 32.9" h x 45.2" w x 22.5" d • G9 bulbs (3), 40 W max shown: gold finish







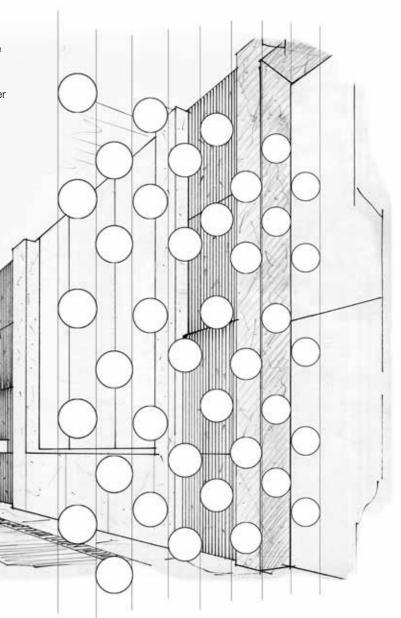
ABACUS



| MODULAR |
|----------|
| SCALABLE |
| LIGHTING |


Longer, shorter, wider...the customizable nature of the Abacus is endless. Either side of a headboard, a 30' space divider with 15' ceilings, above a 10' long island, or over a dining table...the Abacus is as versatile as it gets. Custom options are available to accommodate specific applications.

See website and Specification Book for all available options. All Designs and Images © 1989-2020 Hubbardton Forge®. All Rights Reserved.





ABACUS 3-LIGHT PENDANT - 139053 20"-100"h x 22.3" w x 5.5" d = dedicated LED lamping SHOWN: DARK SMOKE FINISH AND COOL GREY GLASS GLOBES



ABACUS 5-LIGHT PENDANT - 139050 20"-100"h x 41" w x 5.5" d - dedicated LED lamping SHOWN: BLACK FINISH AND COOL GREY GLASS GLOBES

GLASS COLOR SELECTION

Glass globes are offered in two standard colors (opal or cool grey). A variety of hand-blown, artisanal glass globes are additionally available as custom options for your Abacus.

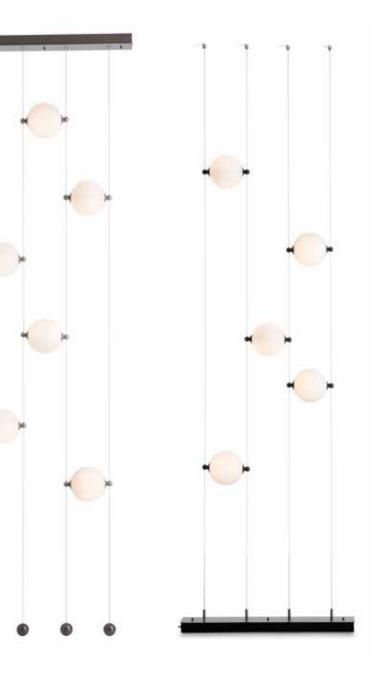




ABACUS 9-LIGHT - 139057 40"-220"h x 22.3" w x 5.5" d dedicated LED lamping SHOWN: GOLD FINISH AND COOL GREY GLASS GLOBES **ABACUS 6-LIGHT** • 139055 30"-220"h x 22.3"w x 5.5"d

FLOOR ADAPTER KIT - 905210 The Floor Adaptor Kit is available to replace the weighted balls in the event you would like to affix the cables securely to the floor.





dedicated LED lamping SHOWN: DARK SMOKE FINISH AND OPAL GLASS GLOBES

ABACUS 5-LIGHT PLUG IN = 289520 30"-240" h x 5.5" d = Baseplate 4.3" h x 27.3" d dedicated LED lamping SHOWN: BLACK FINISH AND OPAL GLASS GLOBES



LED TECHNOLOGY

Glass globes are individually lit via a frosted LED tube, powered by low-voltage cables.



CUSTOM OPTIONS

Working with local Vermont artisans, we can create custom colors and shapes to suit any design needs.


ADJUSTABLE

HUBBARDTONFORGE.COM

30

True to its namesake, the Abacus moves up and down its cable "rails" by virtue of tiny grippers on each side, that when squeezed, free the globe to slide and stop exactly where you want to position it.





left & below • **DERBY 2-LIGHT** • 131045 61.8" h x 18.2" w x 14"d • dedicated LED lamping shown: CHESTNUT LEATHER



LEATHER OPTIONS

BRITISH BROWN CHESTNUT

DERBY LARGE - 131042 SHOWN: CHESTNUT LEATHER



CONTEMPORARY CRAFTSMANSHIP AT ITS VERY BEST, DERBY LED PENDANT DESIGNS FEATURES LEATHER STRAPS FROM A NEW ENGLAND ARTISAN, GLASS SPHERES, AND IMPRESSIVE BRASS FITTINGS FEATURING OUR MAKER'S MARK.





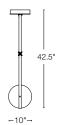
Derby fittings can connect and disconnect for desired effect.

DERBY SMALL = 131040

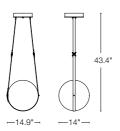
42.5" h x 10.9" w x 10"d = dedicated LED lamping shown: CHESTNUT LEATHER

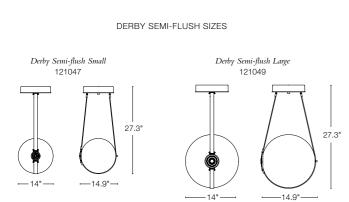






43.4" h x 14.9" w x 14"d - dedicated LED lamping





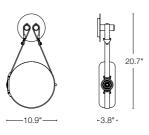
DERBY PENDANTS AND SEMIFLUSH COME WITH SET LEATHER LENGTHS. SEE SPECIFICATION BOOK FOR DETAILS. CUSTOMIZED LENGTHS ARE AVAILABLE.





DERBY SEMI-FLUSH LARGE = 121049 27.3° h x 14.9° w x 14°d - dedicated LED lamping SHOWN: BRITISH BROWN LEATHER





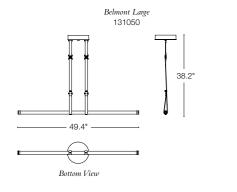
DERBY SCONCE + 201030 20.7" h x 10.9" w x 3.8" d + ADA + dedicated LED lamping shown: BRITISH BROWN LEATHER

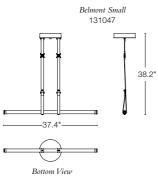




BELMONT LARGE - 131050 38.2"h x 49.4" w x 1.6" d - dedicated LED lamping SHOWN: BRITISH BROWN LEATHER

BELMONT SIZES AVAILABLE













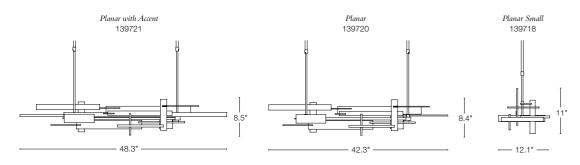


PLANAR WITH ACCENT - 139721 8.5"h x 48.3" w x 8.5"d - dedicated LED lamping shown: dark smoke finish with gold accent

PLANAR



PLANAR DESIGNS AVAILABLE









ORION LINEAR • 136435 21.9" h x 50.2" w x 8.6" d • B bulbs (6), 60 W max shown: dark smoke finish





ORION LARGE - 136433 30.9" h x 30.2" w x 5.3" d - B bulbs (2), 60 W max SHOWN: DARK SMOKE FINISH

Bottom View



ORION 3-PIPE TRIPLE = 136439 30.9"h x 30.2"w x 14.2"d = B bulbs (5), 60 W max SHOWN: GOLD FINISH







MOBIUS 12-LIGHT 134510 • 19.6" h x 38.1" dia G9 sockets (12), 25 W max shown: gold FINISH





ENSEMBLE 12-LIGHT - 134515 17.6" h x 35"dia - A19 bulbs (12), 60W max shown: dark smoke finish



See website and Specification Book for all available options. All Designs and Images © 1989-2020 Hubbardton Forge®. All Rights Reserved.








MOBIUS



HILDENE IS OLD ENGLISH FOR "HILL AND VALLEY WITH STREAM." OUR HILDENE DESIGNS FEATURE METAL PLATES CRAFTED INTO DRAMATIC HILLS AND VALLEYS, LIT WITH LED PANELS.








HILDENE LARGE - 139652 8.6" h x 51.9" w x 5.3" d - dedicated LED lamping SHOWN: BURNISHED STEEL WITH VINTAGE PLATINUM ACCENTS

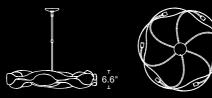


HILDENE SMALL - 139651 8.6" h x 25.5" w x 5.3" d - dedicated LED lamping SHOWN: BURNISHED STEEL WITH GOLD ACCENT





WAVES • 132160 6.6" h x 34.2" dia • B bulbs (6), 60 W max shown: dark smoke finish



— 34.2" dia ——--

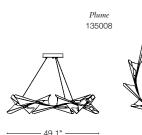
Bottom View



2020 NEW PRODUCT




PLUME - 135007 14.6"h x 37.6" dia - dedicated LED lamping shown: BLACK FINISH WITH GOLD ACCENTS






PLUME - 135008 10" h x 49.1 "dia - dedicated LED lamping shown: VINTAGE PLATINUM



PLUME • 135006 48.9" h x 15.1" w x 14.7" dia • dedicated LED lamping shown: BLACK FINISH WITH SOFT GOLD ACCENTS PETALS THAT REFLECT AND REFRACT THE LIGHT IT EMBRACES, CREATING A WARM GOLDEN GLOW.

CORONA WITH BRASS ACCENT - 136502 21" h x 26.9" dia - G9 bulbs (6), 40 W max SHOWN: DARK SMOKE FINISH





OUR ENCHANTING NEW CORONA PENDANT FEATURES DELICATE BRASS

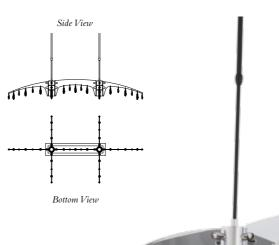


See website and Specification Book for all available options. All Designs and Images © 1989-2020 Hubbardton Forge®. All Rights Reserved.

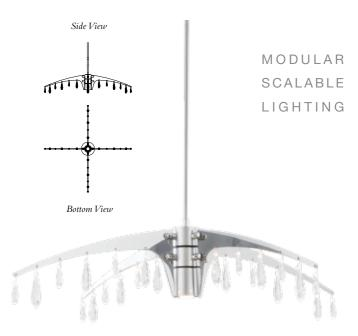




RAIN STAR SMALL - 139001 Chrome pendant with 16 LED-lit Swarovski briolettes 7.6"h x 27.9" dia - MR-16 bulb, 6.5 W max SHOWN: VINTAGE PLATINUM PIPE AND CANOPY



RAIN LINEAR = 139003 Chrome pendant with 33 LED-lit Swarovski briolettes 8.4" h x 56.1" w x 28" d = MR-16 bulbs (2), 6.5 W max SHOWN: BLACK PIPES AND CANOPY



RAIN STAR LARGE = 139002 Chrome pendant with 24 LED-lit Swarovski briolettes 7.8" h x 36.1" dia = MR-16 bulb, 6.5 W max SHOWN: VINTAGE PLATINUM PIPE AND CANOPY



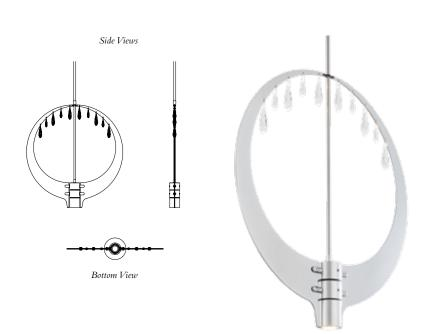
2020 NEW PRODUCT



Side View

Bottom View

RAIN ORB • 139005 Chrome pendant with 20 LED-lit Swarovski briolettes 26.1" h x 24.4" dia • MR-16 bulb, 6.5 W max SHOWN: GOLD PIPE AND CANOPY




RAIN CIRCULAR • 139004 Chrome pendant with 10 LED-lit Swarovski briolettes 26.1" h x 24.4" w x 2.5" d • MR-16 bulb, 6.5 W max SHOWN: VINTAGE PLATINUM PIPE AND CANOPY



Integrated LED hooks are offered in a choice of a warm 3000K (shown above, left) or cool 5000K (shown above, right) color temperature. Standard MR16 LED bulbs (for downlight in each Rain Pendant) are also available in the same CCTs and will be included with the fixture. Integrated hooks and bulb(s) are dimmable independently of each other, creating a perfectly lit environment in any setting.



TECHNOLOGY & DESIGN





US PATENT 7,018,083 B2, SWAROVSKI®



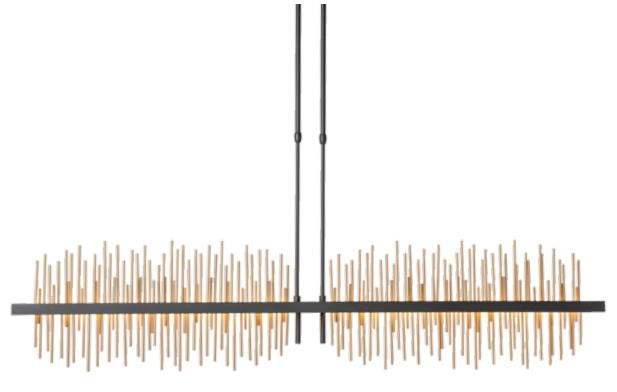
GOSSAMER CIRCULAR = 139656 11.5" h x 38"dia = dedicated LED lamping SHOWN: BLACK FINISH WITH GOLD ACCENTS












GOSSAMER LARGE - 139655 11.5" h x 51.9" w x 5.3" d - dedicated LED lamping SHOWN: BLACK FINISH WITH GOLD ACCENTS



GOSSAMER - 139654 11.5" h x 25.5" w x 5.3" d - dedicated LED lamping SHOWN: BLACK FINISH WITH GOLD ACCENTS



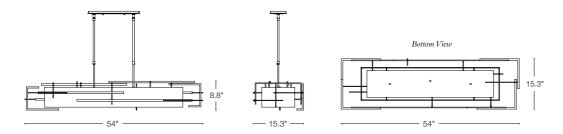
SLING • 139825 36.2" h x 34.2" w x 8.6"d • dedicated LED lamping shown: DARK SMOKE FINISH NOTE: TWO SLING PENDANTS AT RIGHT

SLING











See website and Specification Book for all available options. All Designs and Images © 1989-2020 Hubbardton Forge®. All Rights Reserved.













HENRY WITH GLASS SHADE SMALL - 184253 7.3" h x 9.2" dia - A19 bulb, 100 W max SHOWN: VINTAGE PLATINUM FINISH WITH FROSTED GLASS SHADE



HENRY WITH CHAMFER SHADE - 184251 $9.2^{\rm e}\ h\ x\ 10^{\rm e}\ dia\ \cdot\ A19\ bulb,\ 100\ W\ max$ shown: Black finish with polished nickel outer, white inner accent shade

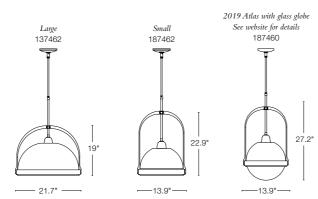


HENRY WITH CHAMFER SHADE - 136341 12.4" h x 18.5" dia = A19 bulbs (4), 60 W max SHOWN: BLACK FINISH WITH GOLD ACCENT SHADE

ATLAS PENDANTS 187462 AND 137462 FEATURE OPAL BOTTOM GLASS DIFFUSERS.



ATLAS - 137462 19" h x 21.7" w x 21.2" d = A19, 100 W max shown: BLACK FINISH WITH GOLD ACCENT SHADE






(




ATLAS = 187462 22.9" h x 13.9" w x 13.4" d = A19, 100 W max shown: black finish with polished nickel outer, white inner accent shade



SPIRE



SUMMIT







SPIRE - 134504 13.7" h x 11.6" dia - A19 bulb, 100W max SHOWN: BLACK FINISH WITH POLISHED NICKEL OUTER, WHITE INNER ACCENT SHADE



SUMMIT - 134502 13.7" h x 12.8" dia - A19 bulb, 100W max SHOWN: BLACK FINISH WITH POLISHED NICKEL OUTER, WHITE INNER ACCENT SHADE THE LATEST ADDITION TO THE CAIRN COLLECTION FEATURES A LARGE METAL TOP DISC.

SHOWN ABOVE: GOLD ACCENT SHADE



CAIRN = 139971 4" h x 15.9" dia - dedicated LED lamping SHOWN: DARK SMOKE FINISH







FRITZ PENDANT LARGE = 188902 14.5" h x 8.3" dia = MR16 bulb, 35W max SHOWN: BLACK FINISH

See website and Specification Book for all available options. All Designs and Images © 1989-2020 Hubbardton Forge®. All Rights Reserved.

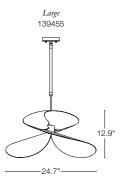


HIBISCUS SMALL = 139450 9.7"h x 15.4"w x 13.7"d - A19, 100W max SHOWN: DARK SMOKE FINISH



HIBISCUS PENDANT SIZES











BOW SEMI-FLUSH = 121140 17.9" h x 9.8" dia - A19 bulb, 100W max SHOWN: VINTAGE PLATINUM FINISH AND FLUTED GLASS

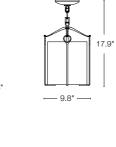


FLUTED



BOW PENDANT = 104060 23" h x 9.8" dia - A19 bulb, 100W max SHOWN: VINTAGE PLATINUM FINISH AND WATER GLASS



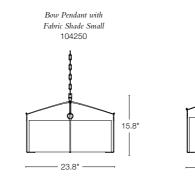


Bow Semi-flush

121140

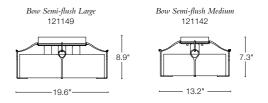
BOW SEMI-FLUSH MEDIUM = 121142 7.3" h x 13.2" dia - A15 bulb, 60W max SHOWN: VINTAGE PLATINUM FINISH AND OPAL GLASS






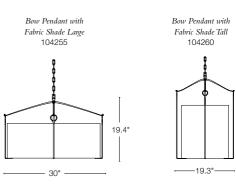
See website and Specification Book for all available options. All Designs and Images © 1989-2020 Hubbardton Forge®. All Rights Reserved.

2020 GLASS BOW DESIGNS AVAILABLE





2019 FABRIC BOW DESIGNS AVAILABLE See website for details



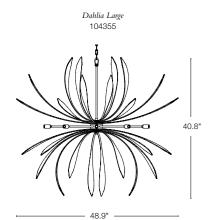
28.4"



DAHLIA FLUSH-MOUNT - 124350 10"h x 21.3" dia - A15 bulb, 60W max shown: dark smoke finish

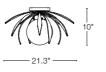



DAHLIA MINI PENDANT = 184350 18.2" h x 21.3" dia = B bulbs (4), 60W max shown: Vintage Platinum Finish





Dahlia Mini 184350 Dahlia Flush-Mount 124350





28.2

Dahlia 104350

32.7

_____21.3" _____



TULIP SINGLE WITH HURRICANE GLASS = 202180 15.8" h x 5" w x 3.6" d = ADA = B bulb, 60 W max SHOWN: BRUSHED NICKEL FINISH WITH FROSTED GLASS



TULIP DOUBLE WITH HURRICANE GLASS - 202185 24.1" h x 6.4" w x 3.6" d = ADA = B bulbs (2), 60 W max SHOWN: POLISHED CHROME FINISH WITH CLEAR GLASS



TULIP SINGLE WITH CRYSTAL GLASS - 202181 14.7" h x 5" w x 3.7" d - ADA - B bulb, 60 W max SHOWN: POLISHED CHROME FINISH

TULIP WITH HURRICANE GLASS

- REFLECTIONS SCONCES ARE AVAILABLE
- IN BRUSHED NICKEL OR POLISHED
- CHROME FINISH WITH CLEAR OR FROSTED
- HURRICANE GLASS.



TULIP TRIPLE WITH HURRICANE GLASS - 202190 15.9" h x 21.2" w x 6.1" d - B bulbs (3), 60 W max SHOWN: BRUSHED NICKEL FINISH WITH FROSTED GLASS

TULIP WITH CRYSTAL GLASS REFLECTIONS SCONCES ARE AVAILABLE IN BRUSHED NICKEL OR POLISHED CHROME FINISH WITH CLEAR FACETED GLASS.



SHOWN: POLISHED CHROME FINISH

See website and Specification Book for all available options. All Designs and Images © 1989-2020 Hubbardton Forge®. All Rights Reserved.



23" h x 6.9" w x 3.7" d = ADA = B bulbs (2), 60 W max SHOWN: BRUSHED NICKEL FINISH

TULIP TRIPLE WITH CRYSTAL GLASS - 202191 14.8" h x 21.7" w x 6.2" d - B bulbs (3), 60 W max



TULIP SINGLE WITH THICK BLOWN GLASS 202182 = 13.8 h x 5 w x 4.2 d = B bulb, 60 W max shown: Brushed Nickel Finish with clear glass



TULIP DOUBLE WITH THICK BLOWN GLASS 202187 - 22" h x 7.4" w x 4.1" d \cdot B bulbs (2), 60 W max shown: Polished chrome finish with clear glass

TULIP WITH THICK BLOWN GLASS REFLECTIONS SCONCES ARE AVAILABLE IN BRUSHED NICKEL OR POLISHED CHROME

FINISH WITH CLEAR OR FROSTED THICK

BLOWN GLASS.



TULIP TRIPLE WITH THICK BLOWN GLASS 202192 = 13.8" h x 22.3" w x 6.7" d = B bulbs (3), 60 W max shown: Polished chrome finish with clear glass





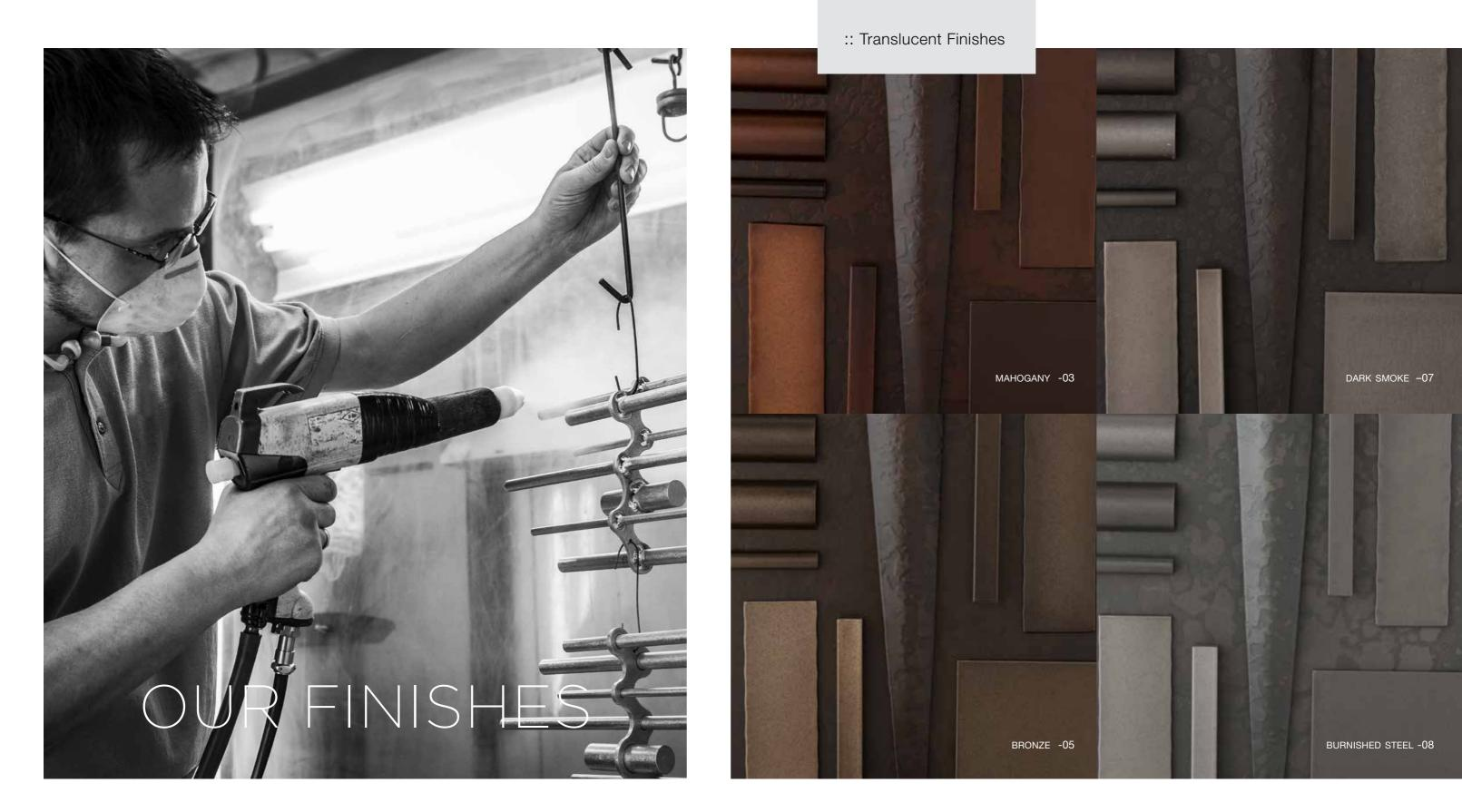
BANDED 2020 EXPANDING ONE OF OUR MOST POPULAR AND TIMELESS DESIGNS WITH A CONTEMPORARY DOUBLE GLASS OPTION.


BANDED • 205894 12" h x 5" w x 4.2" d • B8 bulb, 40 W max SHOWN: VINTAGE PLATINUM FINISH



BANDED = 205814 12" h x 5"w x 4"d = ADA = B8 bulb, 40 W max SHOWN: BRONZE FINISH





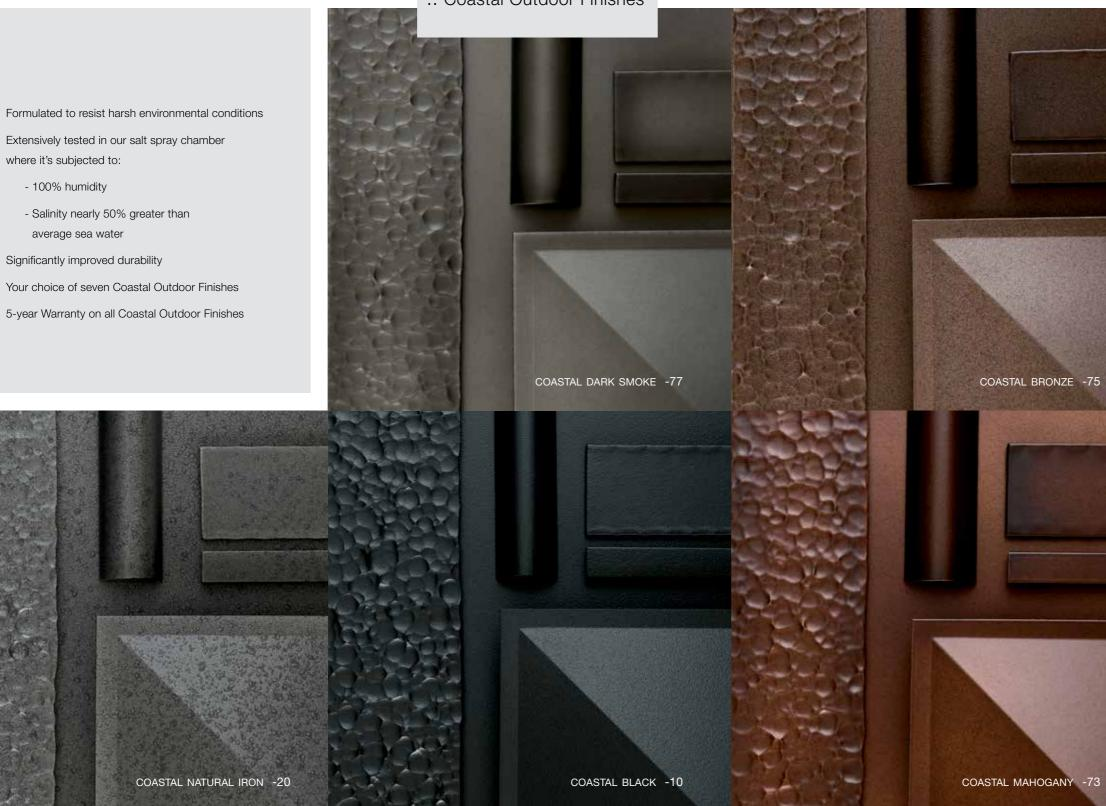






- 100% humidity

:: Coastal Outdoor Finishes





OUR COMPANY

:: Driven by Design

It all happens at the Forge, here in Vermont. Our design team brings a diverse set of talents and knowledge to the creation of each piece. Our artisans use skill, metal and heat to make those designs a reality. After more than four decades, we continue to pair tradition with innovation. We're dedicated to bringing you stunning, finely-crafted designs. It's what sets us apart. It's what drives us.

:: Innovation & Inspiration

Our designers and craftspeople continue to explore ways to improve products and processes using technology. LED is more than just energy-efficient lighting; it's now often part of the sculpture. And in the forge, investment in technology is a top priority. It allows our artisans to continue to deliver the best products to our customers.

:: From Vermont to You

Quality and tradition are more than just words to us. We believe uncompromising quality to be a hallmark of excellence in our designs, our products, and our customer service. Our staff of 230 in Castleton, Vermont—designers, engineers, artisans, metalcrafters, finishers, assembly, shipping, customer service, and more—recognizes that Quality Control is the responsibility of each employee, at every touchpoint.

:: Lifetime Limited Warranty

Many companies say they're committed to quality. We back up our commitment. Our best-in-class manufacturing processes keep our customers happy. And, we guarantee our quality with a promise – a Lifetime Limited Warranty for any of our fixtures used in residential settings. We also have a committed and knowledgeable customer service team here in Vermont, ready to assist you by phone or email.

:: Eco-Conscious Choices

Vermont is the Green Mountain state. We feel it's our duty to keep our mountains green and to extend that commitment well-beyond Vermont's borders. We use eco-friendly manufacturing processes, source domestically and partner locally whenever possible, manufacture using recyclable materials, design with energy efficiency in mind and use innovative technologies to reduce waste.

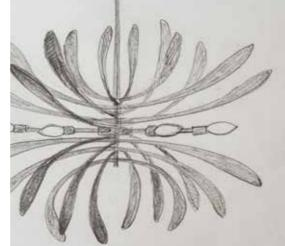
:: Custom Projects

The advantages of designing and crafting products domestically, all under one roof, are numerous. The ability to quickly turn around custom requests is critical. Our designers and artisans work together to deliver the custom designs our customers want. Inspired by an existing product, but need it taller, shorter, wider? Custom modifications to our designs can be made just for you by our talented team.























INDEX

| 10406080 |
|--------------|
| 12104734 |
| 12104934 |
| 12114080 |
| 12114281 |
| 12114581 |
| 12435082 |
| 13104033 |
| 13104233 |
| 13104533, 35 |
| 13104736 |
| 13105036-37 |
| 13130023 |
| 13130323 |
| 13130522-23 |
| 13216048-49 |
| 13450274 |
| 13450474 |
| 13451042-43 |
| 13451542 |
| 13500651 |
| 13500750 |
| 13500850 |
| 13634171 |
| 13639066-67 |
| 13643041 |
| 13643341 |
| 136435 |
| |

| 136437 | 41 |
|-------------|----|
| 136439 | 41 |
| 136502 52 - | 53 |
| 13746272 - | 73 |
| 138913 | 20 |
| 13891520- | 21 |
| 139001 | 55 |
| 139002 | 55 |
| 139003 | 55 |
| 139004 | 56 |
| 139005 | 56 |
| 139050 | 28 |
| 139053 | 28 |
| 139055 | 29 |
| 139057 | 29 |
| 13920124 - | 25 |
| 139450 77 - | 79 |
| 139455 | 77 |
| 139651 | 47 |
| 13965246 - | 47 |
| 13965344 - | 45 |
| 139654 | 63 |
| 139655 | 63 |
| 139656 60 - | 62 |
| 139721 | 38 |
| 13982564- | 65 |
| 139971 | 75 |
| 184251 | 71 |
| | |

| 18425368-71 | 3027137 |
|--------------|----------------|
| 18435082-83 | 3027149 |
| 18746272 | 30434017 |
| 18890276-77 | 30434217 |
| 20103034 | 304344 17 |
| 20218083-84 | 30589615 |
| 20218185 | 30589715 |
| 20218286 | 30589815 |
| 20218584 | 30589915 |
| 20218685 | 30599615 |
| 202187 | 30599715 |
| 20219084 | 30599815 |
| 20219185 | 30599915 |
| 202192 | 30728116 |
| 20581487 | 30728216 |
| 20589487 | 30728316 |
| 20791647 | 3077167 |
| 20791763 | 34589716 |
| 28952026, 29 | 35434117 |
| 3025074 | 3630089 |
| 3025184-5 | 3630099 |
| 3026072-3 | 364201 10 - 11 |
| 3026306 | 36434317 |
| 3026326 | 36434517 |
| 30264112-13 | 369455 18 - 19 |
| 30264313 | 90521029 |
| 3027098-9 | |
| 3027117 | |
| | |

front cover WAVES PENDANT pages 48-49

inside front cover SPLASH PENDANT pages 20-21

inside back cover BELMONT PENDANT pages 36-37

furniture on page 43 by COPELAND FURNITURE www.copelandfurniture.com

furniture on page 46 by BURLINGTON FURNITURE www.burlingtonfurniture.us

lifestyle photography by JIM WESTPHALEN PHOTOGRAPHY www.jimwestphalen.com

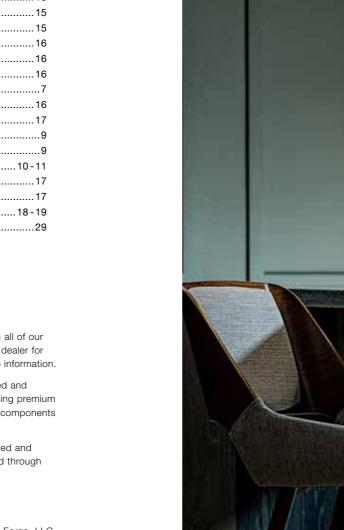
We offer a LIFETIME LIMITED WARRANTY on all of our products. Contact your local Hubbardton Forge dealer for specific information or visit our website for more information.

Hubbardton Forge products are proudly designed and manufactured in the state of Vermont, U.S.A, using premium domestic and imported materials. We purchase components domestically whenever possible.

The Hubbardton Forge Reflections line is designed and quality controlled in Vermont, USA and produced through a global partnership.

This complete catalog is available online at www.hubbardtonforge.com

All Designs & Images ©1989-2020 Hubbardton Forge, LLC. All Rights Reserved. Hubbardton Forge is the registered trademark of Hubbardton Forge, LLC.





HUBBARDTON FORGE.

VERMONT USA | P 802.468.2711 | HUBBARDTONFORGE.COM

All Designs & Images ©1989-2020 Hubbardton Forge, LLC. All Rights Reserved. Hubbardton Forge is the registered trademark of Hubbardton Forge, LLC. Printed in the U.S.A.