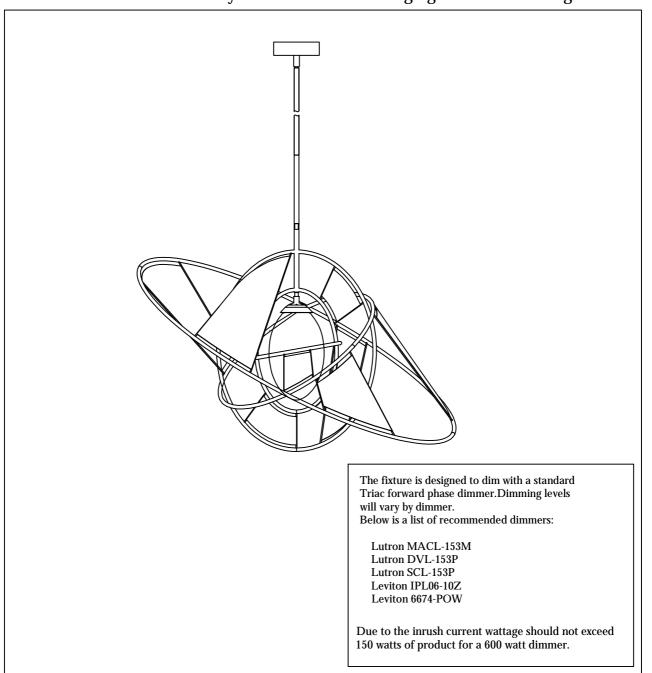


Contemporary Lighting

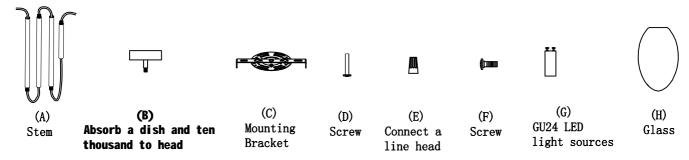
PRODUCT NAME: Astro LED Pendant

ITEM NUMBER: E21059-BK

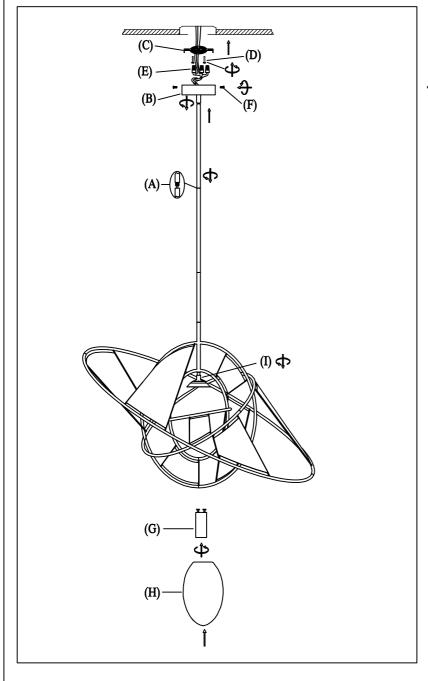
Please consult your electrician for hanging fixture and wiring.



IMPORTANT: Turn OFF the power at the main fuse or circuit breaker box before starting installation

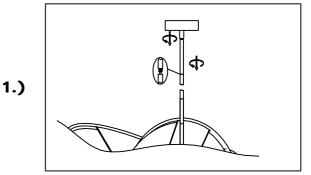


Locate all hardware & components before discarding packaging

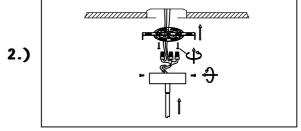


Cleaning & Care:

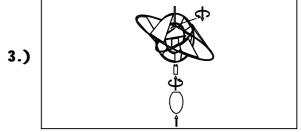
Clean with soft cloth and a mild detergent. Do not use abrasive cleaner.



Step.1: Link the pipe line(A) to the light body, absorb a dish to pack with ten thousand toward the head(B) in the pipe line



Step.2: Use screw(D) hang plank(C) to install well, use spring coil Luo the type connect the line head(E) has the power cable connected and use screw(F) light body gearing to hang top in the plank



Step.3: Pack the GU24 LED light source(G), pack glass(H) to twist good glass(H) of tight iron piece lock.